



# **Product Description**

#### MASTERColour CDM-T Elite

Single-ended, high-efficiency Ceramic Metal Halide discharge lamp

#### **Benefits**

- Outstanding rendering of displayed merchandise due to high colour rendering (Ra 90) in combination with high lumen output; best offer in the market for 'enhancing merchandize'
- Excellent colour quality, which remains stable over lifetime
- · Light output over lifetime maintains display brightness
- · High efficacy and long lifetime for lowest operating costs and low heat generation
- · Relatively low heat generation enhances comfort for shoppers and staff
- UV Block for reduced fading risk of merchandise

#### **Features**

- Crisp white light
- Excellent colour rendering (Ra 90)
- · Reliable lifetime performance
- · Stable colour performance during lifetime
- · Increased light output compared with regular MASTERColour lamps
- Improved maintenance compared with regular MASTERColour lamps
- · Burning position for
- · CDM Elite-T 35W: vertical +/- 60 degrees
- · CDM Elite-T 70W: universal

### **Application**

- · Accent and display lighting with a sparkling effect, excellent solution for Retail
- · Decorative outdoor floodlighting

#### **MASTERColour CDM-T Elite**

#### **Warnings and Safety**

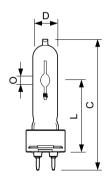
- Use only in totally enclosed luminaire, even during testing (IEC61167, IEC 62035, IEC60598)
- The luminaire must be able to contain hot lamp parts if the lamp ruptures
- $\cdot$  Use only with electronic control gear. 35W & 70W lamps may also use electromagnetic gear.
- · Control gear must include end-of-life protection (IEC61167, IEC 62035)
- A lamp breaking is extremely unlikely to have any impact on your health. If a lamp breaks, ventilate the room for 30 minutes and remove the parts, preferably with gloves. Put them in a sealed plastic bag and take it to your local waste facilities for recycling. Do not use a vacuum cleaner.

# Versions





#### Dimensional drawing



Product	D (max)	0	L (min)	L (max)	L	C (max)
MASTERC CDM-T Elite 35W/930	20 mm	4.8 mm	55 mm	57 mm	56 mm	103 mm
G12 1CT/12						
MASTERC CDM-T Elite 70W/930	20 mm	7.15 mm	55 mm	57 mm	56 mm	103 mm
G12 1CT/12						

# **MASTERColour CDM-T Elite**

General Information	
Cap-Base	G12
Operating Position	UNIVERSAL
Light Technical	
Chromaticity Coordinate X (Nom)	0.435
Color Designation	Warm White (WW)
Correlated Color Temperature (Nom)	3000 K
Color rendering index (CRI)	90
Operating and Electrical	
Voltage (Nom)	85 V
Controls and Dimming	
Dimmable	No
Mechanical and Housing	
Bulb Finish	Clear
Bulb Shape	T19

# Light Technical

		Chromaticity	Luminous Efficacy (rated)
Order Code	Full Product Name	Coordinate Y (Nom)	(Nom)
928185205129	MASTERC CDM-T Elite 35W/930 G12 1CT/12	0.395	98 lm/W
928185305129	MASTERC CDM-T Elite 70W/930 G12 1CT/12	0.396	103 lm/W

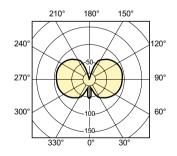
# Operating and Electrical

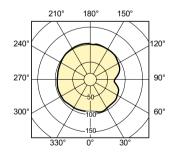
Order Code	Full Product Name	Power Consumption
928185205129	MASTERC CDM-T Elite 35W/930 G12 1CT/12	39.1 W

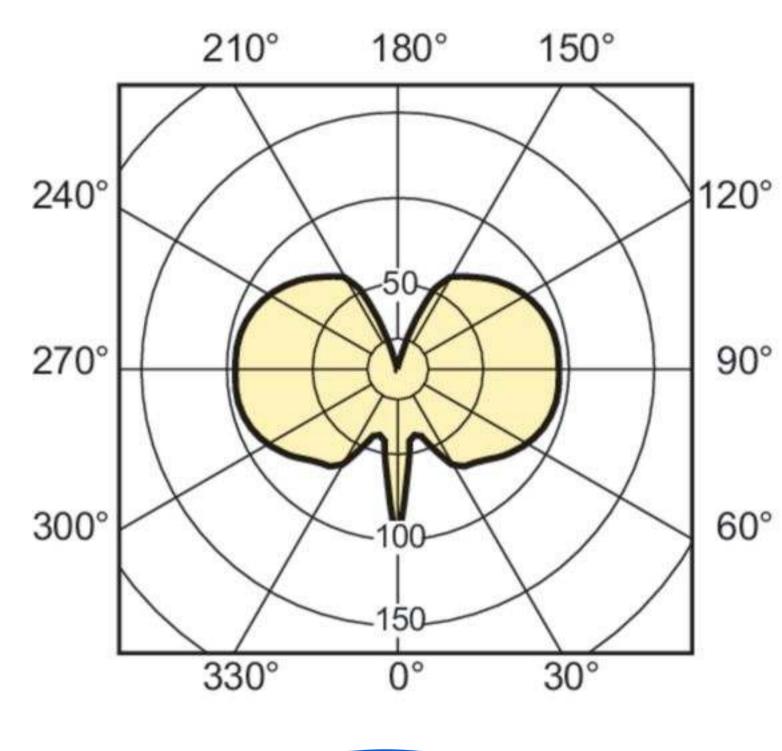
Order Code	Full Product Name	Power Consumption
928185305129	MASTERC CDM-T Elite 70W/930 G12 1CT/12	73.2 W

# **Approval and Application**

		<b>Energy Consumption</b>	Mercury (Hg)
Order Code	Full Product Name	kWh/1000 h	Content (Nom)
928185205129	MASTERC CDM-T Elite	43 kWh	4.7 mg
	35W/930 G12 1CT/12		
928185305129	MASTERC CDM-T Elite	80 kWh	6.6 mg
	70W/930 G12 1CT/12		









© 2023 Signify Holding All rights reserved. Signify does not give any representation or warranty as to the accuracy or completeness of the information included herein and shall not be liable for any action in reliance thereon. The information presented in this document is not intended as any commercial offer and does not form part of any quotation or contract, unless otherwise agreed by Signify. All trademarks are owned by Signify Holding or their respective owners.