

# Experience the change, see the difference

# Calculite Retrofit and Remodelers

Calculite LED gen 3 retrofit kits are perfect for retrofiting existing installations of previous generation LED, CFL and incandescent holes. Remodelers allow for installation into ceilings with no existing downlights without the need for access above ceiling.

### **Benefits**

- Maximize visual appeal by three beam spreads options to give the right distribution and light output
- Ultimate user comfort by providing 50 degree physical and 45 degree reflected cutoff, creating less brightness
- · Uniform light and color consistency at an SDCM of 2
- $\boldsymbol{\cdot}$  Modular three piece design that makes servicing and upgrading convenient
- Installation efficiency accomplished by a tool-free install and quick connect technology

### **Features**

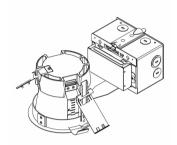
- $\cdot$  L90 (90% lumen maintenance) up to 60,000 hrs. and efficacies as high as 115 lm/W
- Construction: Lowest plenum height with plug & play connector between frame and light engine
- · Narrow, Medium, Wide beam options in all lumen packages
- Dimming options: Standard dimming to 1% for 0-10V, Lutron, and Dali
- · Flange options available: Polished, white, or flangeless

# **Calculite Retrofit and Remodelers**

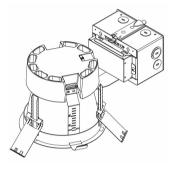
# **Application**

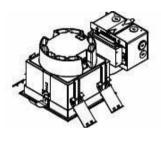
- · Residential
- Office
- Banks
- Hospitality
- Airports
- Fashion

## Versions













© 2022 Signify Holding All rights reserved. Signify does not give any representation or warranty as to the accuracy or completeness of the information included herein and shall not be liable for any action in reliance thereon. The information presented in this document is not intended as any commercial offer and does not form part of any quotation or contract, unless otherwise agreed by Signify. All trademarks are owned by Signify Holding or their respective owners.