



Smartway SPP165/166/180/185/ 186

SPP166 SON-T150W 220V-50Hz GB GR 48/60S

SON-T, 150 W, 220 V, 50 Hz, Glass bowl/cover, Grey, Side-entry for diameter 48 to 60 mm

This cost effective road light delivers a fresh new light to city roads, residential areas and industrial estates while making a significant contribution to a safer and more comfortable environment.

Product data

General Information	
Lamp family code	SON-T [SON-T]
Cap-Base	E40 [E40]
Gear	SGR [SON gear]
Light Technical	
Number of light sources	1
Optical cover type	Glass bowl/cover
Operating and Electrical	
Input Voltage	220 V
Line Frequency	50 Hz
Power Consumption	150 W

Mechanical and Housing	
Housing Color	Grey
Mounting device	Side-entry for diameter 48 to 60 mm
Approval and Application	
Ingress protection code	IP43/65 [Wire-protected, rain/spray-proof; dust
	penetration-protected, jet-proof]
Protection class IEC	Safety class I
Product Data	
Order product name	SPP166 SON-T150W 220V-50Hz GB GR 48/60S
Full product name	SPP166 SON-T150W 220V-50Hz GB GR 48/60S
Full product code	910403337601
Order code	910403337601
Material Nr. (12NC)	910403337601

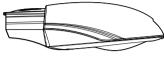
Datasheet, 2023, October 26 data subject to change

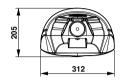
Smartway SPP165/166/180/185/186

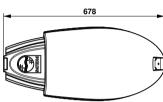
Numerator - Quantity Per Pack 1

Numerator - Packs per outer box 1

Dimensional drawing









© 2023 Signify Holding All rights reserved. Signify does not give any representation or warranty as to the accuracy or completeness of the information included herein and shall not be liable for any action in reliance thereon. The information presented in this document is not intended as any commercial offer and does not form part of any quotation or contract, unless otherwise agreed by Signify. Philips and the Philips Shield Emblem are registered trademarks of Koninklijke Philips N.V.