



CitySoul

CGP430 CPO-T45W/628 EB II FG GR 60S

CITY SOUL MINI, MASTER CosmoWhite CPO-TW, 45 W, Electronic, Flat glass, Side-entry for diameter 60 mm

CitySoul is a family of modular street-lighting luminaires featuring state-of-the-art lamp and gear technologies – including LED – and offering outstanding optical performance. Its classic design merges well with today's urban environment. The simple, flat, ellipsoidal form of the luminaire creates an elegant light-point. Suitable for side-entry, suspended or post-top installation, and with its adjustable beam and light trespass accessories, this versatile luminaire fits every application. CitySoul comes in two sizes, along with a complete range of dedicated masts and brackets.

Product data

General Information					
Lamp family code	CPO-TW [MASTER CosmoWhite CPO-TW]				
Gear	EB [Electronic]				
Photocell	-				
Product family code	CGP430 [CITY SOUL MINI]				
Embedded control	-				
CE mark	Yes				
ENEC mark	ENEC mark				
Light Technical					
Number of light sources	1				
Light source color	628 warm white				
Optical cover type	Flat glass				
Operating and Electrical					
Input Voltage	220 to 240 V				

Power Consumption	45 W				
Mechanical and Housing					
Housing Color	Grey				
Mounting device	Side-entry for diameter 60 mm				
Overall length	749 mm				
Overall width	400 mm				
Approval and Application					
Ingress protection code	IP66 [Dust penetration-protected, jet-proof]				
Mech. impact protection code	IK09 [10 J]				
Protection class IEC	Safety class II				
Product Data					
Order product name	CGP430 CPO-T45W/628 EB II FG GR 60S				
Full product name	CGP430 CPO-T45W/628 EB II FG GR 60S				

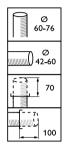
Datasheet, 2023, April 29 data subject to change

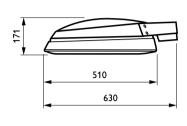
CitySoul

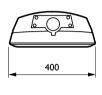
Full product code	872790060272200		
Order code	910502269918		
Material Nr. (12NC)	910502269918		
Numerator - Quantity Per Pack	1		
EAN/UPC - Product/Case	8727900602722		

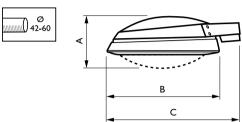
Numerator - Packs per outer box	1
EAN/UPC - Case	8727900602722

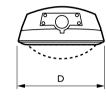
Dimensional drawing











Product	Α	В	С	D
CGP430 CPO-T45W/628 EB II FG GR 60S	171 mm	510 mm	749 mm	400 mm

