



# CoreLine SlimDownlight

## **DN135B LED10S/830 PSU II WH**

LED Module, system flux 1000 lm, 830 warm white, Power supply unit (On/Off), Safety class II, White

CoreLine SlimDownlight is a range of ultra-thin recessed luminaires designed to replace downlight luminaires based on CFL-ni/CFL-I lamp technology. The product's attractive TCO makes it easy for customers to make the switch to LED. CoreLine SlimDownlight delivers a natural 'surface of light' effect for use in general lighting applications. It also offers instant energy savings and a much longer lifetime, making it a real value-for-money and environmentally friendly solution. Installation is easy, as the luminaire fits the same size of cut-out and has an extremely small build-in depth.

#### **Product data**

General Information	
Lamp family code	LED10S [LED Module, system flux 1000 lm]
Light source replaceable	No
Number of gear units	1 unit
Gear	-
Driver included	Yes
Remarks	*-Per Lighting Europe guidance paper
	"Evaluating performance of LED based
	luminaires - January 2018": statistically there
	is no relevant difference in lumen
	maintenance between B50 and for example
	B10. Therefore, the median useful life (B50)
	value also represents the B10 value.

Service tag	Yes
Lighting Technology	LED
Value ladder	Performance
CE mark	Yes
Warranty period	5 years
Flammability mark	-
ENEC mark	-
Glow-wire test	Temperature 650 °C, duration 5 s
EU RoHS compliant	Yes
Light Technical	
Luminous Flux	1,000 lm
Correlated Color Temperature (Nom)	3000 K

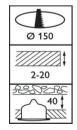
Datasheet, 2023, April 29 data subject to change

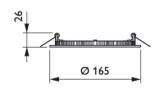
# **CoreLine SlimDownlight**

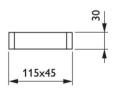
Luminous Efficacy (rated) (Nom)	77 lm/W
Color rendering index (CRI)	>80
Number of light sources	1
Beam angle of light source	- degree(s)
Light source color	830 warm white
Optic type	-
Optical cover type	Opal
Luminaire light beam spread	135°
Unified glare rating CEN	28
Operating and Electrical	
Input Voltage	220 to 240 V
Line Frequency	50 to 60 Hz
Inrush current	3.4 A
Inrush time	29 ms
Power Consumption	13 W
Power Factor (Fraction)	0.9
Connection	Push-in connector with 2 poles and pull
	relief
Cable	-
Number of products on MCB of 16 A type	32
В	
Temperature	
Ambient temperature range	0 to +35 °C
Controls and Dimming	
Dimmable	No
Driver/power unit/transformer	Power supply unit (On/Off)
Constant light output	No
Mechanical and Housing	
Housing Material	Aluminum
Housing Material Reflector material	Aluminum Polycarbonate
Reflector material	Polycarbonate
Reflector material Optic material	Polycarbonate Polycarbonate

Housing Color	White
Optical cover finish	Frosted
Overall height	20 mm
Overall diameter	165 mm
Approval and Application	
Ingress protection code	IP44 [Wire-protected, splash-proof]
Mech. impact protection code	IK02 [0.2 J standard]
Protection class IEC	Safety class II
Initial Performance (IEC Compliant)	
Luminous flux tolerance	+/-10%
Initial chromaticity	(0.42, 0.40) SDCM <5
Power consumption tolerance	+/-10%
Over Time Performance (IEC Compli	ant)
Control gear failure rate at median useful	5 %
life 50000 h	
Lumen maintenance at median useful life*	L70
50000 h	
Application Conditions	
Performance ambient temperature Tq	25 ℃
Suitable for random switching	Yes
Product Data	
Order product name	DN135B LED10S/830 PSU II WH
Full product name	DN135B LED10S/830 PSU II WH
Full product code	871869607042099
Order code	07042099
Material Nr. (12NC)	910503910110
Numerator - Quantity Per Pack	1
EAN/UPC - Product/Case	8718696070420
Numerator - Packs per outer box	12
EAN/UPC - Case	8718696070505

### Dimensional drawing







# **CoreLine SlimDownlight**

