



# **Luma Micro**

## BGP615 ECO30/WW PSU II OFR1 GR 62

LUMA MICRO, 20, LED EconomyLine 3000 lm, Power supply unit (On/Off), Optiflux version R1, Spigot for diameter 62 mm

Luma is a high-performance road-lighting luminaire with a clear design identity, offering a perfectly cooled, fit-and-forget solution for all streets and roads. The lumen package, lifetime and energy profile can be tuned to create the desired solution in terms of energy and cost savings. Luma can be programmed to keep the flux of the LEDs at a predefined constant level over the lifetime of the luminaire — by increasing the operating current over time to compensate for the LED lumen depreciation. This eliminates over-lighting at the beginning, enabling additional extra energy savings. Luma uses the high-performance LEDGINE-O engine with latest LED performance and a wide range of optics to latest standards. Moreover, Luma's truly flat design prevents upward light. To optimize the light distribution for varying road geometries and/or glare restrictions, the tilt angle can easily be adjusted on installation.

#### **Product data**

| General Information      |   |
|--------------------------|---|
| Lamp family code         | ECO30 [LED EconomyLine 3000 lm]           |
| Light source replaceable | Yes                                       |
| Number of gear units     | 1 unit                                    |
| Driver included          | Yes                                       |
| Remarks                  | * At extreme ambient temperatures the     |
|                          | luminaire might automatically dim down to |
|                          | protect components                        |
| Light source engine type | LED                                       |
| Product family code      | BGP615 [LUMA MICRO]                       |
| Lighting Technology      | LED                                       |
| Embedded control         | -   |
|                          |   |

| CE mark                     | Yes                              |
|-----------------------------|----------------------------------|
| Warranty period             | 5 years                          |
| Flammability mark           | -                                |
| ENEC mark                   | ENEC mark                        |
| Glow-wire test              | Temperature 850 °C, duration 5 s |
| EU RoHS compliant           | No                               |
|                             |                                  |
| Light Technical             |                                  |
| Upward light output ratio   | 0                                |
| Luminous Flux               | 2,640 lm                         |
| Standard tilt angle posttop | 0°                               |
| ·                           | ·                                |

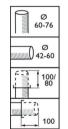
Datasheet, 2023, October 12 data subject to change

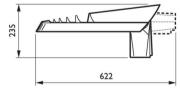
### **Luma Micro**

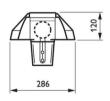
| Standard tilt angle side entry         | 0°                            |
|--|-------------------------------|
| Correlated Color Temperature (Nom)     | 3000 K                        |
| Luminous Efficacy (rated) (Nom)        | 80 lm/W                       |
| Color rendering index (CRI)            | 80                            |
| Number of light sources                | 20                            |
| Light source color                     | Warm white                    |
| Optical cover type                     | Flat glass                    |
| Luminaire light beam spread            | 154°                          |
| Optic type outdoor                     | Optiflux version R1           |
|  |                               |
| Operating and Electrical               |                               |
| Input Voltage                          | 220 to 240 V                  |
| Line Frequency                         | 50 to 60 Hz                   |
| Inrush current                         | 22 A                          |
| Inrush time                            | 0.29 ms                       |
| Power Consumption                      | 26 W                          |
| Power Factor (Fraction)                | 0.97                          |
| Connection                             | Screw connection block 3-pole |
| Cable                                  | -                             |
| Number of products on MCB of 16 A type | <b>B</b> 20                   |
|  |                               |
| Temperature                            |                               |
| Ambient temperature range              | -40 to +50 °C                 |
|  |                               |
| Controls and Dimming                   |                               |
| Dimmable                               | No                            |
| Driver/power unit/transformer          | Power supply unit (On/Off)    |
| Constant light output                  | No                            |
|  |                               |
| Mechanical and Housing                 |                               |
| Housing Material                       | Aluminum                      |
| Reflector material                     | Polycarbonate                 |
| Optic material                         | Polycarbonate                 |
| Optical cover material                 | Glass                         |
| Fixation material                      | Aluminum                      |
| Housing Color                          | Grey                          |
|  |                               |

| Mounting device                        | Spigot for diameter 62 mm                    |
|--|--|
| Optical cover shape                    | Flat   |
| Optical cover finish                   | Clear  |
| Overall length                         | 622 mm                                       |
| Overall width                          | 290 mm                                       |
| Overall height                         | 130 mm                                       |
| Effective projected area               | 0.049 m²                                     |
| Dimensions (Height x Width x Depth)    | 130 x 290 x 622 mm                           |
|  |  |
| Approval and Application               |  |
| Ingress protection code                | IP66 [Dust penetration-protected, jet-proof] |
| Mech. impact protection code           | IK09 [10 J]                                  |
| Surge Protection (Common/Differential) | Philips standard surge protection level      |
| Protection class IEC                   | Safety class II                              |
|  |  |
| Initial Performance (IEC Compliant)    |  |
| Luminous flux tolerance                | +/-7%  |
| Initial chromaticity                   | (0.381, 0.379) SDCM <5                       |
| Power consumption tolerance            | +/-10%                                       |
| Init. Color Rendering Index Tolerance  | +/-2   |
|  |  |
| Over Time Performance (IEC Compli      | ant)   |
| Driver failure rate at 5000 h          | 0.5 %  |
|  |  |
| Product Data                           |  |
| Order product name                     | BGP615 ECO30/WW PSU II OFR1 GR 62            |
| Full product name                      | BGP615 ECO30/WW PSU II OFR1 GR 62            |
| Full product code                      | 871869634046200                              |
| Order code                             | 910925439763                                 |
| Material Nr. (12NC)                    | 910925439763                                 |
| Numerator - Quantity Per Pack          | 1  |
| EAN/UPC - Product/Case                 | 8718696340462                                |
| Numerator - Packs per outer box        | 1  |
| EAN/UPC - Case                         | 8718696340462                                |

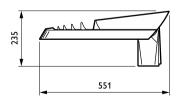
### Dimensional drawing

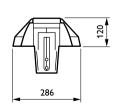












### **Luma Micro**

#### Dimensional drawing





