



# MASTER TL-D Xtreme Polar

# MASTER TL-D Xtreme Polar 36W/840 SLV/10

The MASTER TL-D Xtreme Polar lamp offers highest light output in cold conditions because of the insulation that is created by putting a TL-D (T8) lamp into a T12 tube. The lamp is especially suitable for applications with long burning cycles in cold environments.

## **Warnings and Safety**

- $\boldsymbol{\cdot}$  To achieve published lifetimes for 100% operation, do not dim below 30%
- When used on electromagnetic gear, it is strongly recommended to apply only Philips S10 or S10E starters (for 18W types S2 or S2E) to achieve the published lifetimes, and to install new starters when relamping.
- A lamp breaking is extremely unlikely to have any impact on your health. If a lamp breaks, ventilate the room for 30 minutes and remove the parts, preferably with gloves. Put them in a sealed plastic bag and take it to your local waste facilities for recycling. Do not use a vacuum cleaner.

#### **Product data**

G13 [Medium Bi-Pin Fluorescent]				
47,000 hour(s)				
840 [CCT of 4000K]				
3,250 lm				
Cool White (CW)				
4000 K				
90 lm/W				
85				

Operating and Electrical			
Power Consumption	35.0 W		
Lamp Current (Nom)	0.453 A		
Controls and Dimming			
Dimmable	Yes		
Mechanical and Housing			
Bulb Shape	T12 [38 mm (T12)]		
Approval and Application			
Mercury (Hg) Content (Nom)	3.0 mg		

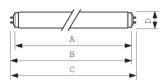
Datasheet, 2023, September 4 data subject to change

# **MASTER TL-D Xtreme Polar**

Energy Consumption kWh/1000 h	41 kWh			
Product Data				
Order product name	MASTER TL-D Xtreme Polar 36W/840 SLV/1			
Full product name	MASTER TL-D Xtreme Polar 36W/840 SLV/10			
Full product code	871150089311625			
Order code	927982584075			

Material Nr. (12NC)	927982584075
Numerator - Quantity Per Pack	1
EAN/UPC - Product/Case	8711500893116
Numerator - Packs per outer box	10
EAN/UPC - Case	8711500893123

# Dimensional drawing

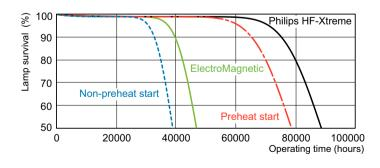


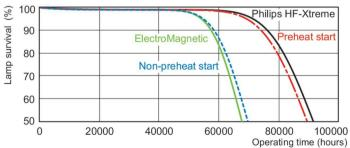
Product	D (max)	A (max)	B (max)	B (min)	C (max)
MASTER TL-D Xtreme Polar	40.5 mm	1,199.4 mm	1,206.5 mm	1,204.1 mm	1,213.6 mm
36W/840 SLV/10					

#### Photometric data

### Spectral Power Distribution Colour - MASTER TL-D Xtreme Polar 36W/840 SLV/10

#### Lifetime



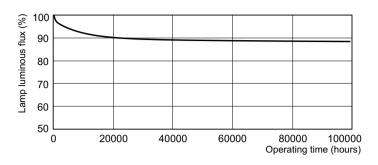


Life Expectancy Diagram - MASTER TL-D Xtreme Polar 36W/840 SLV/10

Life Expectancy Diagram - MASTER TL-D Xtreme Polar 36W/840 SLV/10

# **MASTER TL-D Xtreme Polar**

#### Lifetime



Life Expectancy Diagram - MASTER TL-D Xtreme Polar 36W/840 SLV/10

Lumen Maintenance Diagram - MASTER TL-D Xtreme Polar 36W/840 SLV/10



© 2023 Signify Holding All rights reserved. Signify does not give any representation or warranty as to the accuracy or completeness of the information included herein and shall not be liable for any action in reliance thereon. The information presented in this document is not intended as any commercial offer and does not form part of any quotation or contract, unless otherwise agreed by Signify. Philips and the Philips Shield Emblem are registered trademarks of Koninklijke Philips N.V.