PHILIPS Lighting



MasterColor CDM-T T6

MasterColor CDM-T 35W/830 G12 T6 CL

MasterColor CDM lamp gives a unique combination of unbeatable light quality and consistent performance over lifetime while keeping running costs low. The Philips MasterColor Tubular Single-Ended T6 lamp is a compact, energy efficient, ceramic metal halide lamp that provides crisp, sparkling light.

Warnings and Safety

- R "WARNING: These lamps can cause serious skin burn and eye inflammation from short wave ultraviolet radiation if outer envelope of the lamp is broken or punctured. Do not use where people will remain for more than a few minutes unless adequate shielding or other safety precautions are used. Certain lamps that will automatically extinguish when the outer envelope is broken or punctured are commercially available." This lamp complies with FDA radiation performance standard 21 CFR subchapter J. (USA:21 CFR 1040.30 Canada: SOR/DORS/80-381)
- Lamp contains mercury.
- · Manage in Accord with Disposal Laws.
- See: www.lamprecycle.org or 1-800-555-0050

Product data

General Information			
Cap-Base	G12		
Operating Position	UNIVERSAL [Any or Universal (U)]		
Life to 50% Failures (Nom)	12,000 hour(s)		
Light Technical			
Color Code	830 [CCT of 3000K]		
Color Designation	Warm White (WW)		
Chromaticity Coordinate X (Nom)	0.428		
Chromaticity Coordinate Y (Nom)	0.397		
Correlated Color Temperature (Nom)	3000 K		

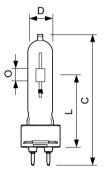
Luminous Efficacy (rated) (Nom)	79 lm/W
Color rendering index (CRI)	83
Arc Length O (Nom)	5 mm
Operating and Electrical	
Power Consumption	39.1 W
Voltage (Nom)	82 V
Voltage (Nom)	82 V

MasterColor CDM-T T6

Controls and Dimming	
Dimmable	No
Mechanical and Housing	
Bulb Finish	Clear
Bulb Shape	T19
Approval and Application	
Mercury (Hg) Content (Nom)	3.1 mg
Energy Consumption kWh/1000 h	43 kWh

CDM-T 35W/830 G12 T6 CL			
MasterColor CDM-T 35W/830 G12 T6 CL			
223289			
928083105115			
1			
046677223281			
12			
50046677223286			

Dimensional drawing

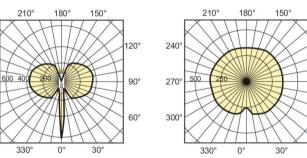


Photometric data

240

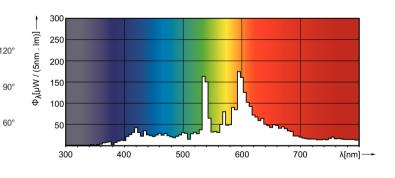
270

300



Light Distribution Diagram - CDM-T 35W/830 G12 T6 CL

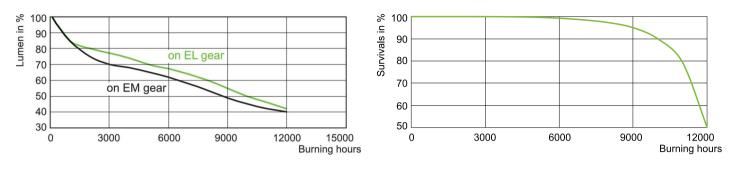
Product	D (max)	D	0	L (min)	L (max)	L	C (max)
CDM-T	13/16	0.75	1/4	2-3/16	2-1/4	2-1/4	4-1/16
35W/830 G12	inch	inch	inch	inch	inch	inch	inch
T6 CL							





MasterColor CDM-T T6

Lifetime



Lumen Maintenance Diagram - CDM-T 35W/830 G12 T6 CL

Life Expectancy Diagram - CDM-T 35W/830 G12 T6 CL



© 2024 Signify Holding All rights reserved. Signify does not give any representation or warranty as to the accuracy or completeness of the information included herein and shall not be liable for any action in reliance thereon. The information presented in this document is not intended as any commercial offer and does not form part of any quotation or contract, unless otherwise agreed by Signify. Philips and the Philips Shield Emblem are registered trademarks of Koninklijke Philips N.V.

www.lighting.philips.com 2024, February 12 - data subject to change