

MASTERColor CDM-Rm Elite Mini

CDM-Rm Elite Mini 35W/930 GX10 MR16 10D

The Elite family is at the very top of the MasterColor CDM range, and gives a unique combination of unbeatable light quality and consistent performance over lifetime, while keeping running costs low. The MasterColor DCM Elite MR16 combines the familiar compact shape of MR16 halogen lamps with the performance of ceramic metal halide MasterColor Elite lamps. Suited for accent/decorative lighting, general lighting and downlighting in retail applications; or for outdoor landscaping and architectural effects.

Warnings and Safety

• R "WARNING: These lamps can cause serious skin burn and eye inflammation from short wave ultraviolet radiation if outer envelope of the lamp is broken or punctured. Do not use where people will remain for more than a few minutes unless adequate shielding or other safety precautions are used. Certain lamps that will automatically extinguish when the outer envelope is broken or punctured are commercially available." This lamp complies with FDA radiation performance standard 21 CFR subchapter J. (USA:21 CFR 1040.30 Canada: SOR/DORS/80-381)

Product data

General Information		
Cap-Base	GX10 [GX10]	
Operating Position	UNIVERSAL [Any or Universal (U)]	
Switching Cycle	1,350 s (Nom) 15,000 hour(s)	
Life to 50% Failures (Nom)	15,000 hour(s)	
Light Technical		
Color Code	930 [CCT of 3000K]	
Beam Angle (Nom)	930 [CCT of 3000K] 10 degree(s)	
Luminous Intensity (Nom)	17,500 cd	
Chromaticity Coordinate X (Nom)	0.439	

Chromaticity Coordinate Y (Nom)	0.403
Correlated Color Temperature (Nom)	3000 K
Luminous Efficacy (rated) (Nom)	60 lm/W
Color rendering index (CRI)	90
LLMF At End Of Nominal Lifetime (Nom)	80 %
Luminous Flux in 90° Cone (Rated)	2,100 lm
Operating and Electrical	
Power Consumption	39.1 W
Warm-up time to 60% light	120 s
Voltage (Nom)	87 V

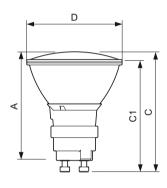
Datasheet, 2023, September 4 data subject to change

MASTERColor CDM-Rm Elite Mini

Voltage (Nom)	87 V			
Controls and Dimming				
Dimmable	No			
Mechanical and Housing				
Bulb Shape	MR16 [2inch/50mm]			
Approval and Application				
Mercury (Hg) Content (Nom)	4.7 mg			
Energy Consumption kWh/1000 h	43 kWh			

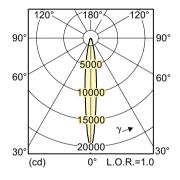
Product Data	
Order product name	CDM-Rm Elite Mini 35W/930 GX10 MR16 10D
Full product name	CDM-Rm Elite Mini 35W/930 GX10 MR16 10D
Order code	928194605315
Material Nr. (12NC)	928194605315
Numerator - Quantity Per Pack	1
EAN/UPC - Product/Case	046677418939
Numerator - Packs per outer box	12
EAN/UPC - Case	50046677418934

Dimensional drawing

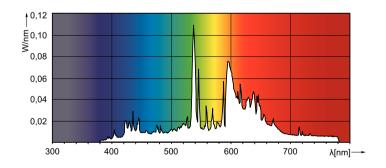


Product	D (max)	D	C (max)	С	C1 (max)	A (max)
CDM-Rm Elite Mini 35W/930	51 mm	50 mm	65.4 mm	62.75 mm	60.9 mm	59 mm
GX10 MR16 10D						

Photometric data



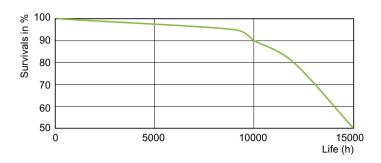


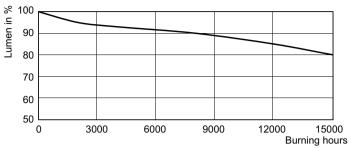


Spectral Power Distribution Colour - CDM-Rm Elite Mini 35W/930 GX10 MR16 10D

MASTERColor CDM-Rm Elite Mini

Lifetime





Life Expectancy Diagram - CDM-Rm Elite Mini 35W/930 GX10 MR16 10D

Lumen Maintenance Diagram - CDM-Rm Elite Mini 35W/930 GX10 MR16 10D



© 2023 Signify Holding All rights reserved. Signify does not give any representation or warranty as to the accuracy or completeness of the information included herein and shall not be liable for any action in reliance thereon. The information presented in this document is not intended as any commercial offer and does not form part of any quotation or contract, unless otherwise agreed by Signify. Philips and the Philips Shield Emblem are registered trademarks of Koninklijke Philips N.V.