





220 V 240 V















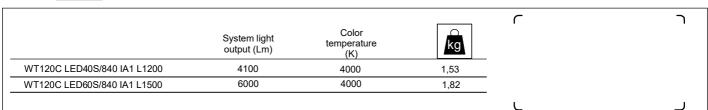


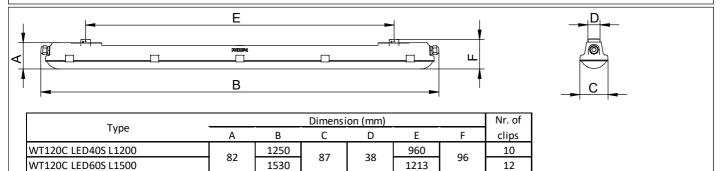


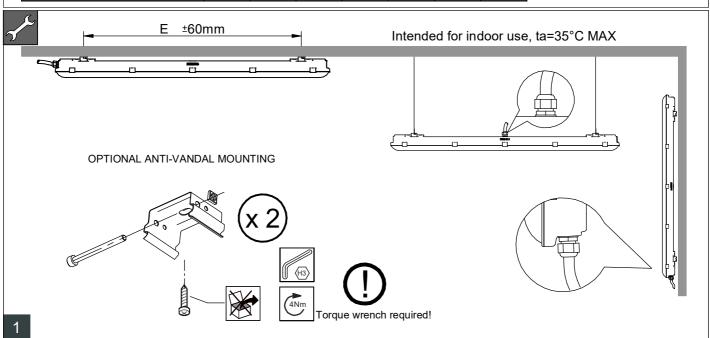


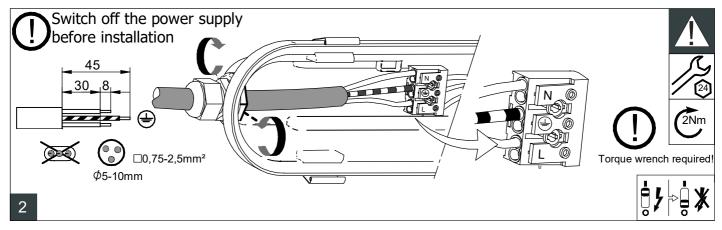


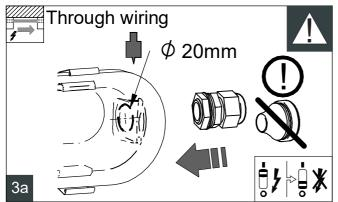


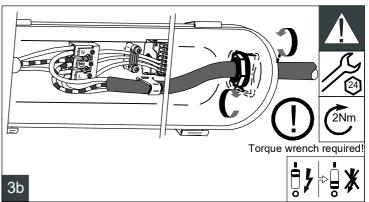


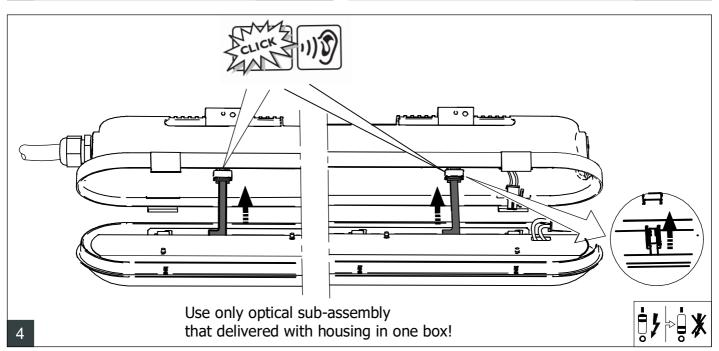


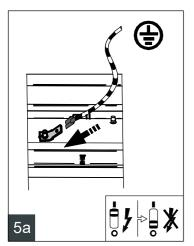


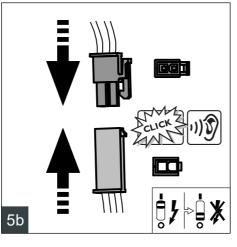


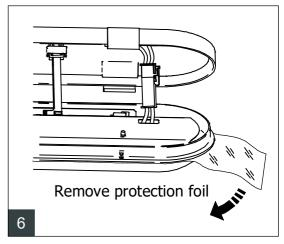


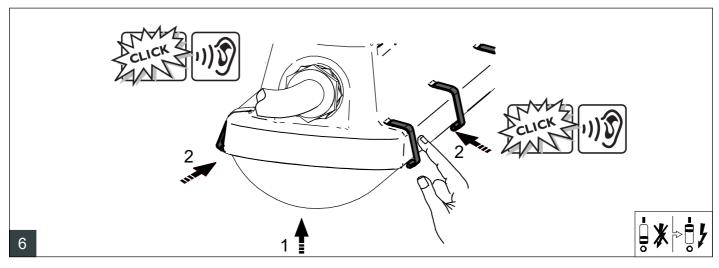


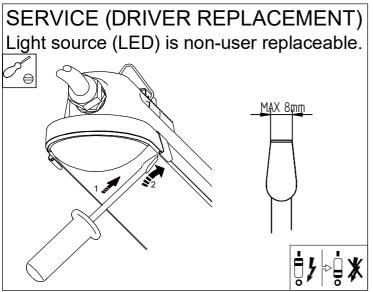


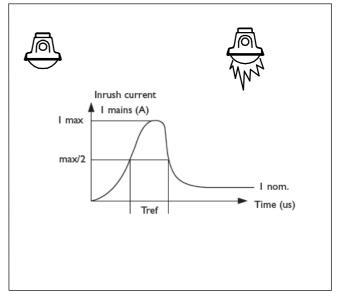












	LED40S	LED60S
Ipeak [A]	22	22
Twidth [μs]	270	270
	Max. Nr of products	
Drivers / MCB 16A type B [max.]	22	22
Drivers / MCB 10A type B [max.]	13	13
Drivers / MCB 16A type C [max.]	37	37

Maintenance instructions

To assure the lighting quality of this unique LED lighting concept there are only a few instructions regarding the maintenance of this LED luminaire:

* Do not touch electronic components! Electronic components maybe under high voltage. Caution, risk of electric shock





- * Do not stare into LED light beam.
- * The luminaire shall be installed by a qualified electrician and wired in accordance with the latest IEE electrical regulations or the national requirements.
- * Above average concentration of sulfur effects the useful lifetime of the product. E.g. Light color changes from white to blue. Typically in chicken & pig farms.



© 2019 Signify Holding
All rights reserved. This document contains information relating to the product portfolio of Signify which information may be subject to change. No representation or warranty as to the accuracy or completeness of the information included herein is given and any liability for any action in reliance thereon is disclaimed. The information presented in this document is not intended as any commercial oer and does not form part of any quotation or contract. Philips and the Philips Shield Emblem are registered trademarks of Koninklijke Philips N.V.. All other trademarks are owned by Signify Holding or their respective owners.
Signify Holding.
The Netherlands