codes and standards

- UL listed to standard 924
- NFPA 101 (Life Safety Code)
- NFPA 70 (National Electric Code)
- OSHA standards
- · City of Chicago codes
- UL listed for damp locations 32°F (0°C) to 122°F (50°C)

construction

- · Premium-grade, extruded aluminum housing.
- Recessed housing is easily detached from below, allowing easy access for service or maintenance.
- Panels are UV stable, silk screened acrylic which provides consistent, uniform illumination.
- Housings are available in a white finish or aluminum finish.
- Panels are supplied with red letters on white backgrounds.
- · Signs available as single or double faced.

installation

- Surface mounted signs are provided with a diecast aluminum mounting canopy for universal ceiling, end or wall mounting.
- Recessed mounted signs are drywall, drop-thru ceiling or wall mounted.
- · Recessed units cannot be end mounted.

electronics

- Charge rate/power "ON" LED indicator light and push to test switch for mandated code compliance testing.
- Low Voltage Battery Disconnect protects the battery from being severely damaged by deep discharge during prolonged power failures.
- Emergency exit signs feature a fully automatic charger designed to recharge the battery within 24 hours.
- 120/277V dual input.
- Power Consumption:

AC Models: 120 Volt Max.Watts 4.3W, Max.Amps 0.04A; 277 Volt Max.Watts 4.7W, Max.Amps 0.02A.

Emergency Models: 120 Volt Max.Watts 4.5W, Max.Amps 0.04A; 277 Volt Max.Watts 4.5W, Max. Amps 0.02A.

LED

- Exit face illumination is provided by an ultrabright, energy efficient, long lasting white LEDs that provide uniform illumination.
- Uniform 6" letter illumination (3/4" stoke).

battery

- Maintenance free sealed nickel cadmium battery.
- Provides a minimum of 90 minutes emergency illumination while in the emergency mode.

warranty


• Five year warranty.

CC-27200

Chicago Approved

CE Series

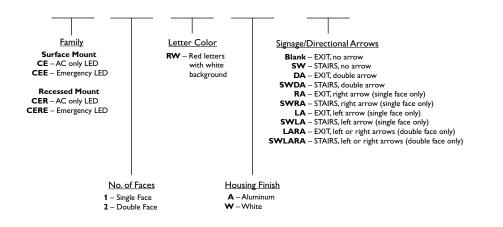
Recessed/Surface Mount Edgelit Exit Sign



Project Type Model No.

Comments

Green Product Choice: CEE1RWADA



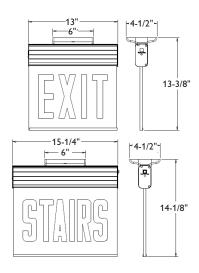




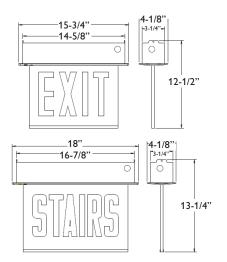
CE Series Recessed/Surface Mount Edgelit Exit Sign

dimensions

Surface Mount



Recessed Mount



© 2017 Philips Lighting Holding B.V. All rights reserved. Philips reserves the right to make changes in specifications and/or to discontinue any product at any time without notice or obligation and will not be liable for any consequences resulting from the use of this publication. philips.com/luminaires



Philips Lighting North America Corporation 200 Franklin Square Drive, Somerset, NJ 08873 Tel. 855-486-2216

Philips Lighting Canada Ltd. 281 Hillmount Rd, Markham, ON, Canada L6C 2S3 Tel. 800-668-9008