READ AND UNDERSTAND THESE INSTRUCTIONS BEFORE INSTALLING FIXTURE

This fixture is intended for installation in accordance with the National Electrical Code and local regulations. To assure full compliance with local codes and regulations, check with your local electrical inspector before installation. To prevent electric shock, turn off electricity at fuse box before proceeding.

Retain these instructions for maintenance reference.

INSTRUCTION SHEET NO.

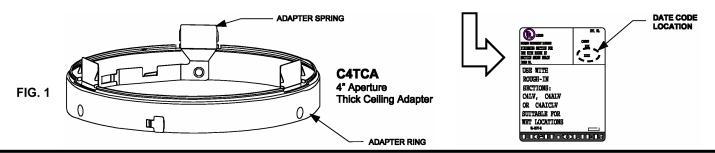
IS:C4TCA

B0208

Page 1 of 1

INSTALLATION PROCEDURE FOR C4TCA CALCULITE EVOLUTION 4 INCH APERTURE THICK CEILING ADAPTER RING

CAUTION – TO AVOID OVERHEATING: DO NOT USE THIS PRODUCT WITH **C4MRP** SERIES FINISHING SECTION WITH DATE CODE OF **1802** OR EARLIER. (1802 = WEEK 18, 2002)

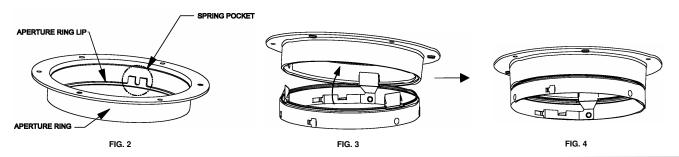


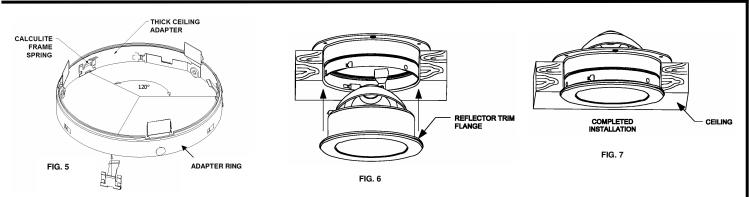
INSTALLATION INSTRUCTIONS:

- 1. Confirm appropriate date code as specified in caution notice above.
- 2. APERTURE RING (supplied with FIK) has (4) SPRING POCKETS (Fig. 2). Align opening of one ADAPTER SPRING with any one of these SPRING POCKETS. This will prevent rotation of ADAPTER RING after installation.
- 3. With first ADAPTER SPRING properly seated on APERTURE RING LIP, tilt and push ADAPTER RING (Fig. 3) until remaining two ADAPTER SPRINGS snap onto APERTURE RING LIP (Fig. 4)
- 4. Install all three ADAPTER SPRINGS to ensure that they are properly seated on APERTURE RING LIP.

NOTE: If installing line voltage REFLECTOR TRIM (purchased separately) (C4AD, C4P20D, C4P20A, C4AW, C4P20L), proceed to STEP 5. For all other REFLECTOR TRIMS, skip to STEP 6.

- 5. Install three CALCULITE FRAME SPRINGS (purchased separately Item# 56700) by securing each to ADAPTER RING of C4TCA. Position CALCULITE FRAME SPRINGS such that they are 120° apart from one another (Fig 5).
- 6. Install appropriate REFLECTOR TRIM (Fig. 6) by inserting into aperture opening, and pushing towards ceiling until REFLECTOR TRIM FLANGE is flush with ceiling (Fig.7). See REFLECTOR TRIM instruction sheet for wiring and lamping information.







631 Airport Road, Fall River, MA 02720