

by (Signify

Site & Area

PureForm





Creativity and continuity can coexist

Paradox: a situation where two facts seem to state the impossible, yet actually reveal an intriguing truth

The next generation of Gardo PureForm LED site and area luminaires proves that the impossible is indeed possible.

# A paradox of

# creativity and continuity



# Make a distinctive statement

again and again

PureForm is a cohesive stylish family that offers you continuity within a project, while still helping you make your own unique statement every time.

With PureForm, you can illuminate an entire site with one family, yet each individual luminaire is optimally designed. We know that your image is your reputation, and PureForm makes it easy to provide both comfort and performance while making a distinct impression. Seamlessly integrating the entire family with the latest controls solutions also makes management easy, further enhancing value and allure.





# Aesthetics that are uniquely

similar

At a glance, **PureForm** luminaires are obviously all part of one family, but each product also makes a strong individual aesthetic statement. Your image is not sacrificed, yet your luminaire selection is simplified, saving time and hassle.

The PureForm family consists of small, medium, and large area luminaires, a wall sconce, bollard, and post top. These luminaires were designed to complement each other, yet each product fulfills its own unique purpose in style. This ensures that the luminaires bring a cohesive feeling to your project, while also enhancing your creative vision.











# **Strikingly** unobtrusive

Your site is a palette for your artistic vision. Luminaires are one of the mediums through which you create that vision, but they shouldn't take away from it.







# Anticipate

# unexpected comfort

Rest assured that your projects will be recognized not only for their image, but also for providing desired, yet unexpected, comfort and usability.

Comfort optics available in the small and medium area, the round arm mount and post top, and the wall sconce, reduce glare for an enhanced user experience.



# More possibilities mean

# fewer choices

Stop wasting time looking for a different luminaire for each application. With two specialized light engines and multiple lumen outputs, you have a full range of possibilities from this single family.



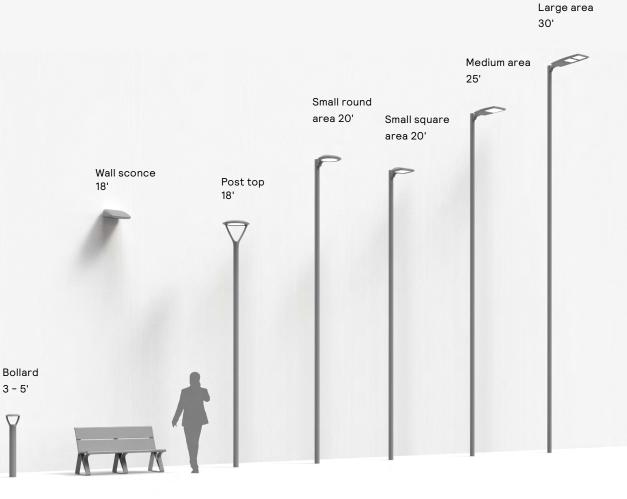
From pedestrian and low glare to high performance, the PureForm family can satisfy your exact requirements while maintaining project continuity.

#### **Comfort optics**

- Eliminate glare to increase visual comfort for an enhanced user experience
- Best suited for pedestrian applications at lower mounting heights
- Provide flexibility of optical distributions while focusing on the capabilities needed for pedestrian applications

#### **Precision optics**

- Multiple lumen outputs, including higher output to accommodate higher mounting heights
- Optimized for performance, uniformity and spacing
- · Provide greater control, with shielding and back light control options
- Extremely energy efficient, providing efficacy up to 150 LPW



# Completely

# connected

PureForm luminaires easily integrate with a full range of control options, from simple to advanced. The entire family can be controlled individually or communicate with each other, offering ease of management and significant savings.

Balancing the fine line between technology and ease of use, this seamless integration of dynamic and adaptable lighting will create an ecosystem that can be managed at your fingertips.

#### Compatible controls:

- 0-10V dimming
- · Dual circuit control
- Motion response
- · Automatic profile dimming





Post top PPT

#### Thermal management

Low profile housing provides excellent convection heat transfer with minimum use of heat fins

#### **Rugged construction**

Die-cast aluminum housing ensures high quality and corrosion resistance

Luminaire and optics are rated IP66



Comfort optics

Comfort optics enhance the user experience by providing a low glare lighting solution

#### Mounting

Standard tenon fits on a 3" OD by 4" long tenon

Mounting to 2-3/8" OD by 4" tenon is optional

#### Emergency battery backup

motion sensor

Integral to the luminaire

Offers energy sav-

sense of security

ings and can enhance

Optional emergency battery back up is integral to the luminaire

#### Multiple finish options

Black, white, bronze, dark gray and medium gray textured finish options available, see p. 29 • **Lumen output**: 2,000-9,000 lumens

• Efficacy: 87-111 LPW

• Color temperature: Amber, 2700K, 3000K, 3500K, 4000K, 5000K

• Mounting: T2 mounts to 2-3/8" tenon

T3 mounts to 3" x 4" tenon

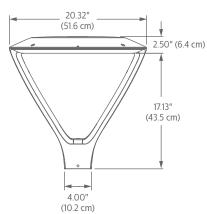
• Optical distributions: Type 1, 2, 3, 5

• Emergency: Optional emergency battery backup

(cold pack available)

Prior to ordering, consult specification sheets on lightingproducts.signify.com for the most current information, notes, and exclusions.

Weight: 20 lbs







#### **Rugged construction**

Cast aluminum housing ensures highest quality

Optical and electrical compartments rated IP66 to ensure dust or moisture will not interfere with performance



#### **Emergency battery backup**

Optional emergency battery back up is integral to the luminaire • **Lumen output**: 2,100 - 16,300 lumens

• **Efficacy**: 97–127 LPW

• Color temperature: 3000K, 4000K, 5000K

• Mounting: Standard arm, retrofit arm, or wall bracket

• Optical distributions: Type 1, 2, 4, 5 Short and

Type 4 Concentrated Downlight

Prior to ordering, consult specification sheets on lightingproducts.signify.com for the most current information, notes, and exclusions.

### Optional integral motion sensor

Integral to the luminaire

Offers energy savings and can enhance sense of security

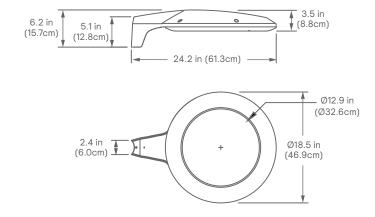
#### Multiple finish options

Black, white, bronze, dark gray and medium gray textured finish options available, see p. 29

#### Comfort optics

Comfort optics enhance the user experience by providing a low glare lighting solution

Weight: With standard arm, 18 lbs





#### **Rugged construction**

Cast aluminum housing ensures highest quality

Optical and electrical compartments rated IP66 to ensure dust or moisture will not interfere with performance



Multiple distribution options available with 2-4

#### **Emergency battery backup**

Optional emergency battery back up is integral to the luminaire

**Precision optics** 

LED modules for a range of different lumen outputs

Weight:

**Comfort optics** 

Integral to the luminaire

Optional integral

motion sensor

Offers energy savings and can enhance sense of security

Multiple finish options

Black, white, bronze, dark gray and medium gray textured finish options available, see p. 29

Comfort optics enhance the user experience by providing a low glare lighting solution

Lumen output: Comfort optics: 2,200 - 10,800 lumens

Precision optics: 1,700 - 16,500 lumens

• Efficacy: Comfort optics: 103-126 LPW

Precision optics: 109-160 LPW

 Color temperature: 2700K, 3000K, 3500K, 4000K, 5000K

Mounting: Standard arm, retrofit arm, or wall bracket

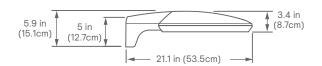
• Optical distributions: Comfort optics: Type 1, 2, 4, 5 Short and

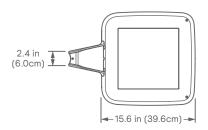
Type 4 Concentrated Downlight, and Precision optics: Type 2, 3 Medium,

Type 4, 5 Short, BLC

Prior to ordering, consult specification sheets on lightingproducts.signify.com for the most current information, notes, and exclusions.

With precision optics and standard arm, 22 lbs With comfort optics and standard arm, 17 lbs







Medium area luminaire P26


#### **Rugged construction**

Die cast aluminum housing ensures highest quality

Optical and electrical compartments rated IP66 to ensure dust or moisture will not interfere with performance

#### **Precision optics**

Multiple distribution options available with 3-5 LED modules for a range of different lumen outputs



Precision optics: 8,500-28,900 lumens

• Efficacy: Comfort optics: 101-113 LPW

Precision optics: 124-150 LPW

• Color temperature: Amber, 2700K, 3000K, 3500K, 4000K, 5000K

• Mounting: Standard arm, adjustable slipfitter,

retrofit arm, or wall bracket

• Optical distributions: Comfort optics: Type 2, 3, 5

Precision optics: Type 2, 3, 4, 5, 5W, AFR, BLC

Prior to ordering, consult specification sheets on lightingproducts.signify.com for the most current information, notes, and exclusions.

Optional integral motion sensor

Integral to the luminaire

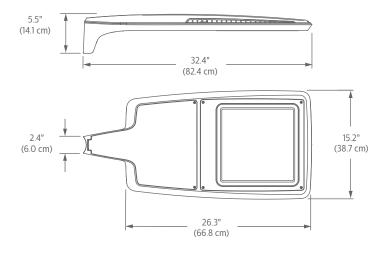
1111111111111

Offers energy savings and can enhance sense of security

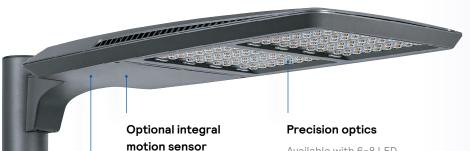
Multiple finish options

Black, white, bronze, dark gray and medium gray textured finish options available, see p. 29 Comfort optics

Comfort optics enhance the user experience by providing a low glare lighting solution Weight: With standard arm, 27 lbs







Integral to the luminaire

Offers energy savings and can enhance sense of security

Available with 6-8 LED modules for a range of different lumen outputs

• **Lumen output**: 28,900 - 50,000 lumens

• **Efficacy**: 113-133 LPW

• Color temperature: Amber, 2700K, 3000K, 3500K, 4000K, 5000K

• Mounting: Standard arm, adjustable slipfitter,

retrofit arm, or wall bracket

• Optical distributions: Type 2, 3, 4, 5, 5W, AFR, BLC

Prior to ordering, consult specification sheets on lightingproducts.signify.com for the most current information, notes, and exclusions.

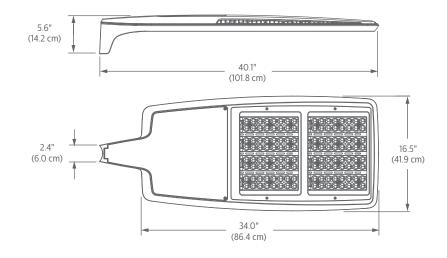
#### **Rugged construction**

Die cast aluminum housing ensures highest quality

Optical and electrical compartments rated IP66 to ensure dust or moisture will not interfere with performance.

#### Multiple finish options

Black, white, bronze, dark gray and medium gray textured finish options available. see p. 29 Weight: With standard arm, 35 lbs





Wall sconce **PWS** 

### **Rugged construction** Multiple finish options Die-cast aluminum housing Black, white, bronze, dark gray and medium gray textured Light engine is rated IP66 and finish options available, see p. 29 luminaire is rated IP65

Optional emergency battery back up meets path-of-egress illumination requirements and is integral to the luminaire

**Emergency** battery backup

#### Precision optics

Multiple lumen outputs allow for mounting up to 25'

Backlight control optics



Completely integral to the luminaire with comfort optics

Does not take away from aesthetics of the luminaire

Offers energy savings and can enhance sense of security

#### **Comfort optics**

Comfort optics enhance the user experience by providing a low glare lighting solution

Lumen output: Comfort optics: 2,500-10,700 lumens

Precision optics: 6,300-21,800 lumens

Comfort optics: 92-111 LPW • Efficacy:

Precision optics: 94-137 LPW

 Color temperature: Amber, 2700K, 3000K, 3500K, 4000K, 5000K

• Optical distributions: Comfort optics: Type 2, 3, 4

Precision optics: Type 2, 3, 4, BLC

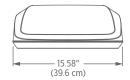
 Emergency: Optional emergency battery backup

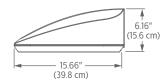
(cold pack available)

Prior to ordering, consult specification sheets on lightingproducts.signify.com for the most current information, notes, and exclusions.

Weight: Precision optics luminaire, 24 lbs

Comfort optics luminaire, 20 lbs







Bollard

#### Intelligent optical design

IES Type 3 and 5 distributions allow for excellent uniformity and optimal spacing

High performance optical system designed to achieve wide spacings and full cutoff performance



#### Emergency battery backup

Optional emergency battery back up is integral to the luminaire

## Multiple height options

Available in 36", 42" or 60" to achieve desired performance or aesthetics

#### **Rugged construction**

Cast aluminum housing secured with flush, tamper-resistant stainless steel fasteners

Optics are fully sealed and gasketed, rated IP66

## Optional integral motion sensor

Integral to the luminaire

Offers energy savings and can enhance sense of security

#### Multiple finish options

Black, white, bronze, dark gray and medium gray textured finish options available, see p. 29 • Height options: 36", 42", 60"

• Lumen output: 500-4,200 lumens

• **Efficacy**: 72–100 LPW

• Color temperature: Amber, 2700K, 3000K, 3500K, 4000K, 5000K

• Optical distributions: Type 3, 5

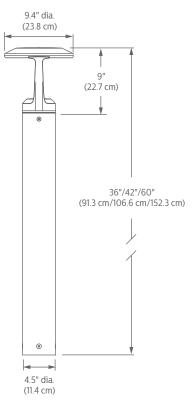
• Emergency: Optional emergency battery backup

Prior to ordering, consult specification sheets on lightingproducts.signify.com for the most current information, notes, and exclusions.

**Weight:** 36" - 16 lbs (7.5 kg)

42" - 18 lbs (8.2 kg)

60" - 22 lbs (9.9 kg)





#### Area luminaire mounting details and other options


#### Standard arm mount



#### Slipfitter mount



#### Wall mount



#### Retrofit arm mount




It is easy to re-purpose existing poles by mounting PureForm luminaires with the retrofit arm mount (RAM). The RAM accessory can easily retrofit onto any existing drill pattern on round and square poles, eliminating the need for timely and costly pole drilling.

#### Retrofit arm

Allows the luminaire to be mounted using a range of existing drill patterns.

#### Hardware

Three bolts are provided to secure the luminaire to the retrofit arm, and the retrofit arm to the pole.



#### **Bolster plate**

The bolster plate includes an adjustable cage nut that allows you to mount the PureForm to any bolt pattern screws to lock the ranging from 2" to 5.2".

#### Arm cover

When installation is complete, simply tighten the two arm cover in place.

#### PureForm luminaire


Install the retrofit arm to the luminaire's integral arm.

#### **Backlight control option**



PureForm's backlight control (BLC) optical system can be used to eliminate backlight. These shields are ideal for applications with stringent light trespassing outside property line.

#### **Finishes**



# Experience the paradox of creativity and continuity

Discover how Gardco PureForm luminaires make the impossible possible. Simplify your luminaire selection, and add continuity to your projects without sacrificing your creative vision. Contact your local Sales Representative for a personal demonstration or visit

gardcolighting.com/PureForm

for more information.



2021 Signify Holding. All rights reserved. The information provided herein is subject to change, without notice. Signify does not give any representation or warranty as to the accuracy or completeness of the information included herein and shall not be liable for any action in reliance thereon. The information presented in this document is not intended as any commercial offer and does not form part of any quotation or contract, unless otherwise agreed by Signify. All trademarks are owned by Signify Holding or their respective owners.

Signify North America Corporation 400 Crossing Blvd, Suite 600 Bridgewater, NJ 08807 Telephone 855-486-2216 Signify Canada Ltd. 281 Hillmount Road, Markham, ON, Canada L6C 2S3 Telephone 800-668-9008