PHILIPS

CustomCreate

Product declaration



31

Wir lieben ebensmittel

E

Environmental Product Declaration of the CustomCreate Circular Economy Ready luminaire

(ISO 14021, based on ISO 14040/14044, EN 15804)



About

This document intends to describe the environmental performance of the CustomCreate Circular Economy Ready luminaire. The LCA (Life Cycle Assessment) is carried out according to ISO 14040/14044. The CEN Norm EN 15804 serves as the core PCR.

Table of contents

- 3 Introduction to Circular Economy
- Introduction to CustomCreate Circular Economy 4 Ready luminaire
- 5 Designed for Circular Economy
- Life Cycle Assessment results 6
- 7-8 Life Cycle Assessment input data

"A Circular Economy is one that is restorative and regenerative by design, and which aims to keep products, components and materials at their highest utility and value at all times, distinguishing between technical and biological cycles."


(www.ellenmacarthurfoundation.org)

Introduction to **Circular Economy**

For a sustainable world, the transition from a linear to a Circular Economy is essential. A Circular Economy is an economic system that maximizes the re-usability of products and raw materials and minimizes value destruction.

Why Circular?

The current, linear method of production is using up raw materials and producing ever more waste. This is exhausting the planet's resources, driving up the price of materials, and generating more polluting landfills. But simply using fewer raw materials is not enough. We need to change from the linear system to a circular one, to ensure that raw materials, components and products are kept in circulation.





Introduction to **CustomCreate**

Circular Economy Ready luminaire Designed for the affordability and customizability at its core, Philips CustomCreate offers the best combination of high cost efficiency, capability of easy replacement and superior light quality. Developed to be tailored for diverse indoor environment scenarios, each CustomCreate product is modular built using a light module and a replaceable shade. Exact customized pendant designs are possible. Yet the light quality is not compromised, CustomCreate is suitable for high ceiling environments because of its high lumen output of up to 8000lm. With its diffuse Lambertian beam, it creates a comfortable light uniformity (U0>0.6). In fresh food departments, counters and promotional islands with lower ceilings, up to 4900lm is available in medium, wide and very wide beam. CustomCreate is made as a flexible, future-ready device, ready to be used for Internet of Things (IoT) integrations.

Philips CustomCreate is ready for food and large retail environments. The luminaire is designed to use natural resources in a much more effective and regenerative way, closing the material loop according to Circular Economy design principles.

CustomCreate is designed for Circular Economy

The product introduces a range of environmental features that make it ideally suited to the Circular Economy.

Optimized performance:

- Improved optical performance
- Excellent uniformity thanks to the diffuse
 Lambertian beam
- Extended lifetime of 50 khrs
- Ultimate flexibility and customizability
- Reduced failure rate of 0.5%
- Up to 70% savings when combined with lighting controls compared to conventional lighting

Extended product life through ease of upgradability and integration options:

- Future ready, connectable luminaire which can easily be integrated into our IoT enabled services Interact Retail
- System upgrades are conducted wirelessly via the internet

Designed for Circular Economy

Many terms are used in the market to describe sustainable or so-called Circular Economy Ready products. Below are the key building blocks of design features that Philips' Circular Economy Ready luminaires are measured against. Each Circular Economy Ready product is designed with these product features in mind.

Key environmental features

Substances

• EU RoHS

and REACH

compliance



Energy

 Increased energy efficiency, at least 10% higher than EU EE Class A product (66 lm/W)



Weight and materials

 Reduced product weight; use of renewable materials

 Composition: See CustomCreate material composition in Table 1



Packaging

 Reduced packaging weight or volume through the use of at least 80% recycled paper and 25% recycled plastics



 Increased ability to contribute to the Circular Economy through extended useful life

Switch to Circular lighting – Don't purchase the product, only pay for the light you use



Circular lighting changes light consumption and breaks away from the traditional way of doing business. You no longer need to purchase products that provide light, but rather only buy the light itself. This revolutionary way of doing business has great benefits – there's no need to invest in equipment, and we take care of the management, maintenance and innovation.

This type of lighting management also includes the entire financial process – which means it's backed by a reliable partner who understands the full lighting lifecycle. Circular lighting leads to the maximum re-use of equipment and the greatest possible conservation of resources. Lastly, by implementing the most innovative technology, you can benefit from huge savings right away.

Ease of customization and upgrades:

- Product can be updated on the ceiling without taking the luminaire down
- Housing components can be exchanged in seconds

Ease of recycling:

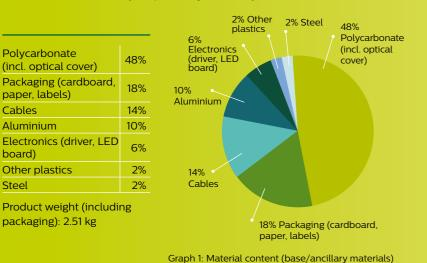
- No glue, no potted drivers and easy disassembly
- Plastic materials can be reused for different designs

Ease of disassembly:

- Possible to disassemble the product in a few steps
- No tools are required for product disassembly

Life Cycle Assessment results

Table 1. Material content (base/ancillary materials) for CustomCreate



for CustomCreate

Raw material supply

Operational energy use

Reuse - Recovery- Recycling

Waste processing

Transport from the gate to the site

Transport

Assembly

Transport

Disposal

potential

Manufacturing

Table 2. Life Cycle Assessment (LCA) boundaries of CustomCreate

Life Cycle Assessment results

To measure the environmental footprint of the luminaire, a Life Cycle Assessment was carried out according to ISO 14040/14044. The CEN Norm EN 15804 serves as the core PCR. Environmental impacts of reference products are representative of the product family.

Graph 1 features the original material composition of CustomCreate. It shows the composition of material content with the biggest environmental impact.

Graph 2 shows the results of the Life Cycle Assessment. For module B6. the RSL (Reference Service Life) is defined as 50,000 hours, equivalent to 10 years in operation in retail applications. Environmental impacts of the product are dominated by the use phase associated with the electricity consumption of the lighting product. The use phase contributes over 93% of the impact in all impact categories except for Abiotic depletion (nonfossil) (ADPE), where the production phase contributes the majority of the total impact. This impact to the ADPE is mostly due to extraction of virgin materials (mainly gold and copper followed by other materials such as zinc, tin, and PVC) used to make electric components and cables, as well as due to extraction and production of allovs used for the manufacturing of metal parts of the product. Circular use takes into account a 100% collection rate. With this collection rate, recycling of the polycarbonate from 3D printed parts, materials from the electric parts, and packaging in the end of life of the product constitute the positive impact of nearly 27% of the total ADPE, while only marginally contributing to the other impact categories.

A1

A2

A3

A4

A5

B6

C2

C3

C4

D

Improved collection is secured (from 85% to 100%) as part of a Circular lighting contract and results in a higher material recovery rate at the end of life of the luminaire.

Life Cycle Assessment (input data)

Declared product

- 1x CustomCreate
- 12NC: 9125 0010 0446

Technical data

The system comprises a set of modules that are the key building blocks for a luminaire. A typical application has the following technical features:

- 1x Interact Retail ready driver
- 1x CoB LED
- 1x polycarbonate reflector
- Steel and plastic housing
- Mechanical parts made of metal or plastic (driver box, strain relief, track adapter, etc.)
- Connectors
- Cables

Delivery

Product weight: 2.51 kg (incl. 0.49 kg packaging).

Table 3. Construction data

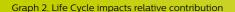
Name	Value	Unit
Dimension driver	97.2x43x30	mm
Dimension LED board	24x20x1	mm
Luminous flux	2840	Im
Luminous efficiency	115	lm/W
Radation angle	36	deg
Color temperature	4000	K
Power	24.6	W
Lifetime	L80	50 khrs

Environment and health during manufacturing

Manufacturing of the product is done by Signify Netherlands in Maarheeze, and suppliers located in other (non-) European countries.

Packaging

Packaging materials are paper and cardboard, with minor use of inks, glue and polyethylene (PE) for labeling and wrapping. Packaging weight is 489g.



Cables

board)

Steel

Aluminium

Product stage

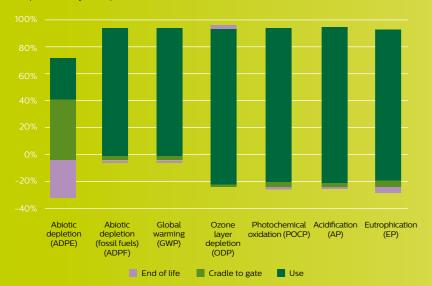
Use stage

End of life stage

Construction process stage

Benefits and loads beyond

the system boundaries



Graph 2. Life Cycle impacts, relative contribution



Environment and health during use

The product is compliant with the European RoHS Directive 2011/65/EU of 8 June 2011 on Restriction of the use of certain Hazardous Substances in Electrical and Electronic equipment and with the European REACH regulation (EC) No 1907/2006 of 18 December 2006 on the Registration, Evaluation, Authorization and Restriction of Chemicals.

Reference Service Life

The RSL is established as 50,000 hours operation, equivalent to 10 years in operation in the case of retail applications. During the lifetime, no component is replaced.

End of Life

In the European Union, luminaires are in scope of the Waste Electrical and Electronic Equipment Directive (WEEE Directive). Efforts are made to improve collection, reuse and recycling of the product mainly via collective Collection & Recycling Service Organizations (CRSOs). According to Eurostat and other official collection systems, the collection rate of WEEEs via CRSOs is 85% at maximum. End of life scenario is further based on a material split and respective recycling rates. Recovery potential for steel and precious metals is evaluated. The energy required for treatment of materials (shredding) is included. If CustomCreate is used as part of a Circular lighting contract, end-of-contract management is secured by Signify.

Further information

Details of the product are published on: www.lighting.philips.com/main/prof/indoor-luminaires/ decorative/pendants/customcreate

Life Cycle Assessment calculation rules

Declared unit

The declared unit is a luminaire system, with a total weight of 2.51 kg including packaging, and providing a luminous flux of 2840 lumens. This luminaire provides sufficient light for a typical retail application, operated in Europe for 50,000 hours with a maximum product failure rate 0.5% (electricity consumption over the lifetime 1230 kWh).

System boundaries

Type of environmental declaration cradle to grave, including recycling benefits (avoided burdain). The following life cycle stages are included:

- Production: raw materials extraction, processing, energy and materials, manufacture of modules, assembly and packaging
 Operational energy use (average European energy mix)
- Transport
- Waste processing
- Final disposal for WEEE fraction not recycled
- Recycling of polycarbonate, steel and metals from electric and cast metal parts
- Distribution, maintenance, upgrade and reuse scenarios are not included

Estimates and assumptions

Background data are used for suppliers' specific processes. Foreground data are used for the assembly of the lighting unit. When necessary, generic data was generated based on averaging the data of multiple products of the same category. Data on collection and recycling are based on readily available data taken from the generic national Dutch statistics. The end of life scenario assumes recycling of the separated materials, but does not include energy recovery from incineration of the waste.

Cut-off criteria

Where no data was available, items that represented less than 1% of the total product weight were neglected. No excluded flows were of any known particular environmental concern.

Background data

Necessary background data are sourced from the Ecoinvent database v3.4.

Data quality

Specific data used is less than 5 years old. Background data is geographically representative of the production location, and is less than 10 years old.

Allocation

In the aggregated module A1–A3, allocation of energy and auxiliaries was used for assembly of the luminaire in the Maarheeze factory.

Methods

CML - IA baseline V3.05/EU25/Characterization. Excluding long-term emissions.

Requisite evidence

Data is based on documentation and bill of materials of the product.

References

Ecoinvent www.ecoinvent.org

- ISO 14040-44
- DIN EN ISO 14040:2006: Environmental management Life Cycle Assessment - Principles and Frameworks (ISO 14040:2006) and Requirements and Guidelines (ISO 14044:2006)

Disclaimer

All environmental calculations are made in a European context. The calculations are performed on the most commonly used luminaire in the range. The LCA has been performed in accordance with the processes as used by Signify. Note that the information provided herein is subject to change. Signify does not give any representation or warranty as to the accuracy or completeness of the information included herein and shall

not be liable for any action in reliance thereon. The information presented in this document is not intended as any commercial offer and does not form part of any quotation or contract. Signify assumes no legal liability or responsibility for any loss or damage resulting from the use of the information thereto given here. For purposes hereof "Signify" means Signify B.V. and its subsidiaries and associated companies (directly or indirectly).

Table 4. Life Cycle Assessment scenarios

Name	Value	Unit
Transport to the building site (A4): Road transport from manufacturing plant to the customer		
Transport distance	2200	km
Installation into the building (A5):		
Packaging	0.49	kg
Operational energy use (B6)		
Electricity consumption	1230	kWh
Equipment output	24.6	W
End of life (C1-C4)		
Collected separately	2.0	kg
Recycling (weight of recycled material)	1.68	kg
Incineration	0.32	kg
Reference Service Life In the example of an office and/or retail application		
Reference Service Life	10	year

Further information

Please contact: lighting.sustainability@signify.com Collection and Recycling (brochure) Ecoinvent (website)

Glossary

- ADP (Abiotic Depletion Potential): Impact related to the depletion of non-renewable resources, i.e. fossil fuels (ADPF), metals and minerals (ADPE)
- AP (Acidification Potential): Contributions of SO2, NOx, HCl, NH3 and HF to the potential acid deposition, causing a wide range of impacts on soil, groundwater, surface water, organisms, ecosystems and buildings
- EP (Eutrophication Potential): Potential to cause over-fertilization of water and soil, which can result in increased growth of biomass
- GWP (Global Warming Potential): Relative measure of how much heat a greenhouse gas (CO2, N2O, CH4...) traps in the atmosphere. It is calculated over a specific time interval, commonly 20, 100 or 500 years
- LCA: Life Cycle Assessment
- ODP (Ozone Depletion Potential): Potential of emissions of chlorofluorohydrocarbons (CFCs) and chlorinated hydrocarbons (HCs) for depleting the ozone layer
- PCR: Product Category Rules
- POCP (Photo-chemical Oxidation Potential or photochemical smog): Formation of reactive substances (mainly ozone) which are injurious to human health and ecosystems and which also may damage crops
- RSL: Reference Service Life



© 2019 Signify Holding. All rights reserved. The information provided herein is subject to change, without notice. Signify does not give any representation or warranty as to the accuracy or completeness of the information included herein and shall not be liable for any action in reliance thereon. The information presented in this document is not intended as any commercial offer and does not form part of any quotation or contract, unless otherwise agreed by Signify. Philips and the Philips Shield Emblem are registered trademarks of Koninklijke Philips N.V. All other trademarks are owned by Signify Holding or their respective owners.

Date of release: January 2019 lighting.philips.com