







220 V 240 V

















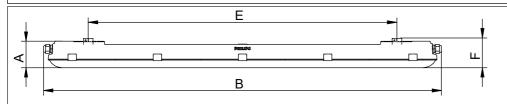


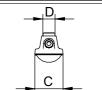




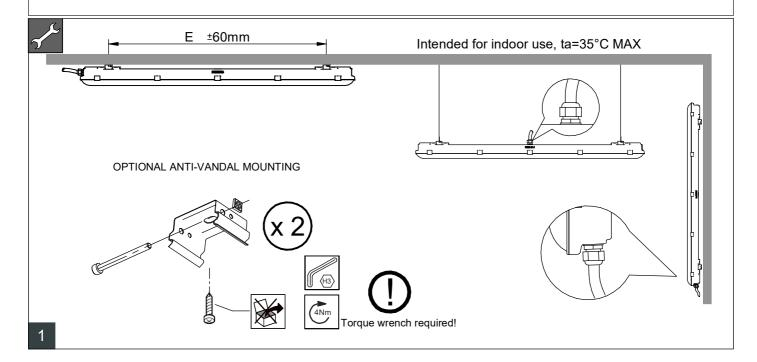


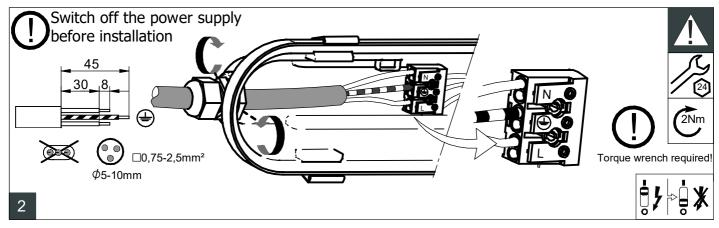
| | System Power(W) | kg | System light output (Lm) | Color temperature (K) | |
|-----------------------------|--------------------|------|--------------------------|-----------------------------|--|
| WT120C LED40S/840 IA1 L1200 | 36,5 | 1,53 | 4100 | 4000 | |
| WT120C LED60S/840 IA1 L1500 | 49,5 | 1,82 | 6000 | 4000 | |

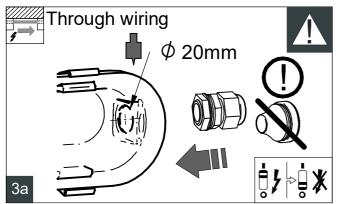


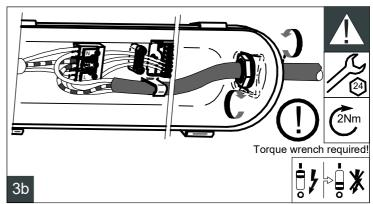


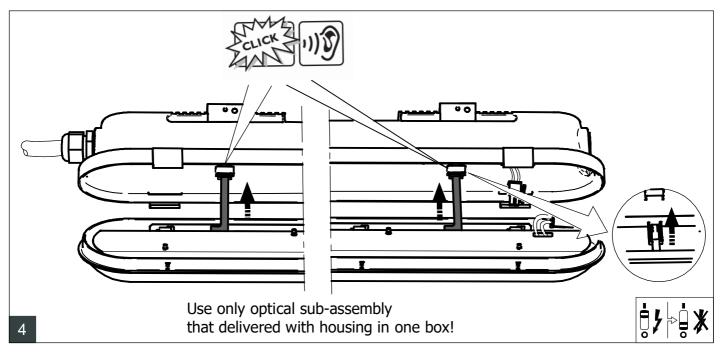
| T | | Dimension (mm) | | | | | |
|---------------------|----|----------------|-----|----|------|-----|-------|
| Туре | Α | В | С | D | Е | F | clips |
| WT120C LED40S L1200 | 02 | 1250 | 0.7 | 20 | 960 | 0.0 | 10 |
| WT120C LED60S L1500 | 82 | 1530 | 87 | 38 | 1213 | 96 | 12 |

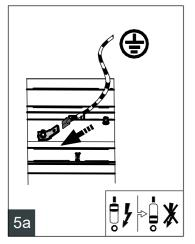


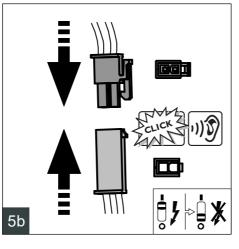


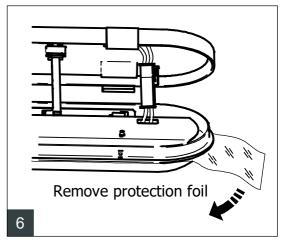


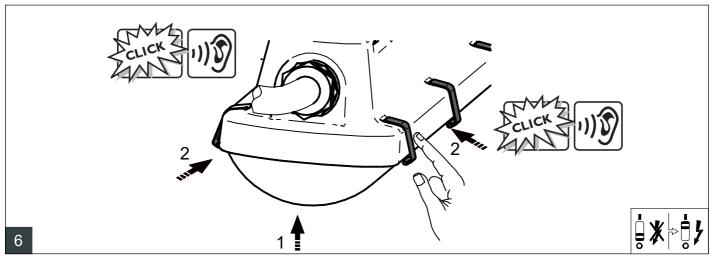


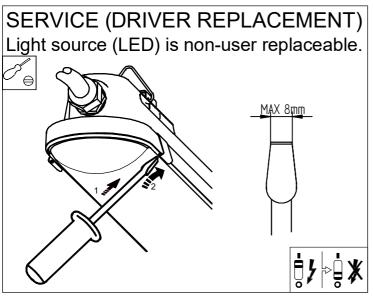


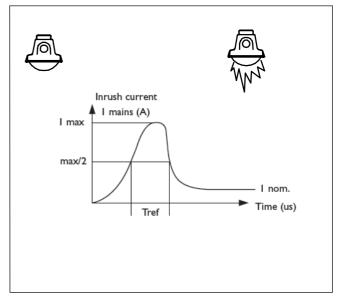












| | LED40S | LED60S |
|---------------------------------|---------------------|--------|
| | | |
| Ipeak [A] | 22 | 22 |
| Twidth [μs] | 270 | 270 |
| | Max. Nr of products | |
| Drivers / MCB 16A type B [max.] | 22 | 22 |
| Drivers / MCB 10A type B [max.] | 13 | 13 |
| Drivers / MCB 16A type C [max.] | 37 | 37 |
| | | |

Maintenance instructions

To assure the lighting quality of this unique LED lighting concept there are only a few instructions regarding the maintenance of this LED luminaire:

* Do not touch electronic components! Electronic components maybe under high voltage. Caution, risk of electric shock





- * Do not stare into LED light beam.
- * The luminaire shall be installed by a qualified electrician and wired in accordance with the latest IEE electrical regulations or the national requirements.
- * Above average concentration of sulfur effects the useful lifetime of the product. E.g. Light color changes from white to blue. Typically in chicken & pig farms.

