



Product Description

MASTERColour CDM-TC Elite

Single-ended, compact size, high-efficiency Ceramic Metal Halide discharge lamp

Benefits

- High-intensity beam of crisp white sparkling light makes merchandise look irresistible
- Outstanding rendering of displayed merchandise due to high colour rendering (Ra 90) in combination with high lumen output; best offer in the market for 'enhancing merchandize'
- Stable color and lumen output over life keeps your store attractive season after season
- Excellent colour quality remains stable over lifetime
- Lowest Total Cost of Ownership as a result of high efficacy (same light, less energy or same energy, more light) and long life
- \cdot Light output over lifetime maintains display brightness
- · High efficacy and long lifetime for lowest operating costs and low heat generation
- · Relatively low heat generation enhances comfort for shoppers and staff
- UV Block for reduced fading risk of merchandise
- · Allows design of very compact luminaires with high beam intensities

MASTERColour CDM-TC Elite

Features

- · Crisp white sparkling light
- · Crisp white light
- \cdot Excellent color rendering, with extra red
- · Excellent colour rendering (Ra 90)
- · High efficacy with unparalleled lumen maintenance
- · Reliable lifetime performance
- · Stable color performance over lifetime
- · Stable colour performance during lifetime
- · UV-blocking glass
- · Increased light output compared with regular MASTERColour lamps
- · Improved maintenance compared with regular MASTERColour lamps
- · Burning position for
- · CDM Elite-TC 35W: vertical +/- 60 degrees
- · CDM Elite-TC 70W: universal

Application

- · Accent and display lighting in retail
- · Accent and display lighting with a sparkling effect, excellent solution for Retail
- · General and decorative indoor lighting
- · General and decorative lighting
- · Outdoor area lighting

Warnings and Safety

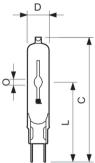
- · Use only in totally enclosed luminaire, even during testing (IEC61167, IEC 62035, IEC60598)
- · Use only in totally enclosed luminaire, even during testing (IEC61167, IEC 62035, IEC60598)
- · The luminaire must be able to contain hot lamp parts if the lamp ruptures
- The luminaire must be able to contain hot lamp parts if the lamp ruptures
- \cdot Use only with electronic control gear
- · Use only with electronic control gear
- · Control gear must include end-of-life protection (IEC61167, IEC 62035)
- · Control gear must include end-of-life protection (IEC61167, IEC 62035)
- A lamp breaking is extremely unlikely to have any impact on your health. If a lamp breaks, ventilate the room for 30 minutes and remove the parts, preferably with gloves. Put them in a sealed plastic bag and take it to your local waste facilities for recycling. Do not use a vacuum cleaner.
- A lamp breaking is extremely unlikely to have any impact on your health. If a lamp breaks, ventilate the room for 30 minutes and remove the parts, preferably with gloves. Put them in a sealed plastic bag and take it to your local waste facilities for recycling. Do not use a vacuum cleaner.

Versions



MASTERColour CDM-TC Elite

Dimensional drawing



U U <u> </u>	
General Information	
Cap-Base	G8.5
Operating Position	UNIVERSAL
Controls and Dimming	
Dimmable	No
Mechanical and Housing	
Bulb Finish	Clear

T14

Product	D (max)	0	L (min)	L (max)	L	C (max)
MASTERC CDM-TC Elite	15 mm	4.8 mm	51 mm	53 mm	52 mm	85 mm
35W/930 G8.5 1CT/12						
MASTERC CDM-TC Elite 35W/942	15 mm	5.2 mm	51 mm	53 mm	52 mm	85 mm
G8.5 1CT						
MASTERC CDM-TC Elite	15 mm	7.15 mm	51 mm	53 mm	52 mm	85 mm
70W/930 G8.5 1CT/12						
MASTERC CDM-TC Elite	15 mm	7.75 mm	51 mm	53 mm	52 mm	85 mm
70W/942 G8.5 1CT						

Light Technical

Bulb Shape

		Chromaticity	Chromaticity				
		Coordinate X	Coordinate Y		Correlated Color	Color rendering	Luminous Efficacy
Order Code	Full Product Name	(Nom)	(Nom)	Color Designation	Temperature (Nom)	index (CRI)	(rated) (Nom)
928189105129	MASTERC CDM-TC Elite 35W/930	0.435	0.396	Warm White (WW)	3000 K	90	102 lm/W
	G8.5 1CT/12						
928193805129	MASTERC CDM-TC Elite 35W/942 G8.5	0.371	0.366	Cool White (CW)	4200 K	90	97 lm/W
	1CT						
928189505129	MASTERC CDM-TC Elite 70W/930	0.435	0.396	Warm White (WW)	3000 K	90	107 lm/W
	G8.5 1CT/12						
928193905129	MASTERC CDM-TC Elite 70W/942	0.365	0.363	Cool White (CW)	4200 K	92	102 lm/W
	G8.5 1CT						

Operating and Electrical

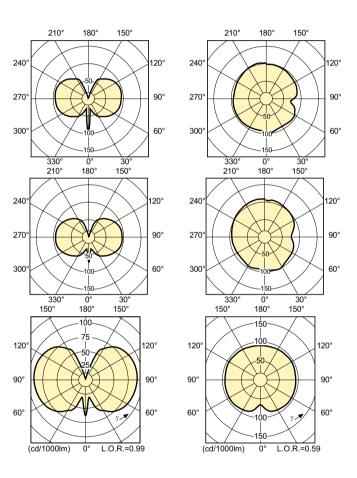
		Voltage	Power
Order Code	Full Product Name	(Nom)	Consumption
928189105129	MASTERC CDM-TC Elite 35W/930	85 V	39.1 W
	G8.5 1CT/12		
928193805129	MASTERC CDM-TC Elite 35W/942	91 V	39.1 W
	G8.5 1CT		

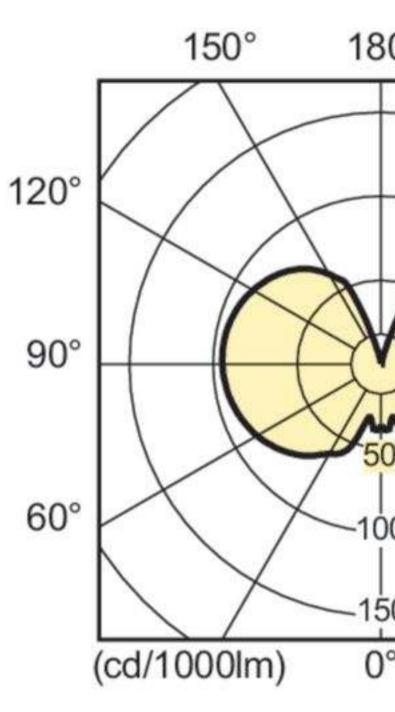
		Voltage	Power
Order Code	Full Product Name	(Nom)	Consumption
928189505129	MASTERC CDM-TC Elite 70W/930	85 V	73.2 W
	G8.5 1CT/12		
928193905129	MASTERC CDM-TC Elite 70W/942	88 V	73.2 W
	G8.5 1CT		

Approval and Application

MASTERColour CDM-TC Elite

			Energy Consumption	Mercury (Hg)
	Order Code	Full Product Name	kWh/1000 h	Content (Nom)
	928189105129	MASTERC CDM-TC Elite	43 kWh	4.7 mg
		35W/930 G8.5 1CT/12		
	928193805129	MASTERC CDM-TC Elite	43 kWh	4.9 mg
		35W/942 G8.5 1CT		
	928189505129	MASTERC CDM-TC Elite	80 kWh	6.6 mg
		70W/930 G8.5 1CT/12		
	928193905129	MASTERC CDM-TC Elite	80 kWh	6.6 mg
		70W/942 G8.5 1CT		







© 2023 Signify Holding All rights reserved. Signify does not give any representation or warranty as to the accuracy or completeness of the information included herein and shall not be liable for any action in reliance thereon. The information presented in this document is not intended as any commercial offer and does not form part of any quotation or contract, unless otherwise agreed by Signify. All trademarks are owned by Signify Holding or their respective owners.