



Quiet steel

KC Brackets

The KC bracket is functional, adjustable and will fit any type of landscape with the utmost discretion. Its minimalistic design is timeless. Furthermore, five different bracket lengths allow various configurations to provide efficient lighting through any urban constraint.

Benefits

- \cdot Compatible with our Accante range of conical poles
- · Compatible with all Philips standard and advanced public lighting systems


Features

- Available through single arm, double arm, pole-mounting and wall-mounting versions
- Length range: 200, 500, 1000, 1500 or 2000mm
- · Luminaire fixing: side-entry

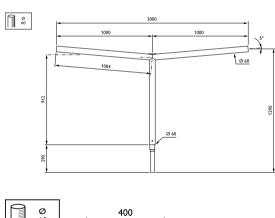
Application

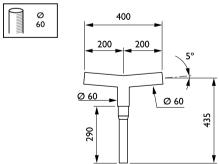
- · Roads and streets
- · City centers, commercial districts

Versions

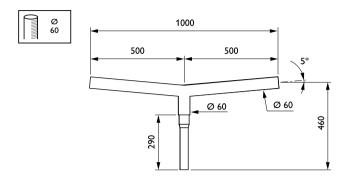


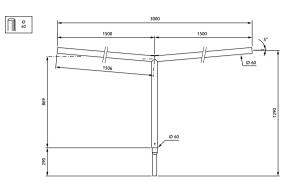
Dimensional drawing

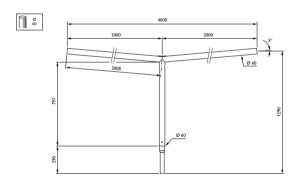




Dimensional drawing









© 2023 Signify Holding All rights reserved. Signify does not give any representation or warranty as to the accuracy or completeness of the information included herein and shall not be liable for any action in reliance thereon. The information presented in this document is not intended as any commercial offer and does not form part of any quotation or contract, unless otherwise agreed by Signify. All trademarks are owned by Signify Holding or their respective owners.