



# Tango G3 - BVP38x

### BVP382 LED260/CW 200W 220-240V SWB

Tango G3 - BVP38x, 26000 lm, 200 W, Cool white, Symmetrical wide beam,  $85^{\circ}$  x  $85^{\circ}$ , Safety class I, Mounting bracket adjustable

The energy-saving Philips Tango G3 LED Floodlight is the ideal solution for a wide range of Area lighting applications. It incorporates the LED light source, optical system, heat sink and driver into one compact and robust housing that meets globally recognized safety standards. Its specially designed heat sink incorporates aesthetics and functionality to ensure excellent reliability. Powered by LED technology, this luminaire delivers superior performance and a longer lifetime, bringing area lighting to a whole new level.

#### **Product data**

General Information	
Lamp family code	-
Light source replaceable	Yes
Number of gear units	-
Driver included	Yes
Light source engine type	LED
Lighting Technology	LED
Flammability mark	-
CE mark	-
ENEC mark	-
Warranty period	3 years
EU RoHS compliant	No
Light Technical	
Luminous Flux	26,000 lm

Standard tilt angle posttop	-
Standard tilt angle side entry	-
Correlated Color Temperature (Nom)	5700 K
Luminous Efficacy (rated) (Nom)	130 lm/W
Color rendering index (CRI)	70
Light source color	Cool white
Optical cover type	Polycarbonate micro lens optic
Luminaire light beam spread	85° x 85°
Optic type outdoor	Symmetrical wide beam
Operating and Electrical	
Input Voltage	220-240 V
Line Frequency	50 or 60 Hz
Initial CLO power consumption	- W
Average CLO power consumption	- W

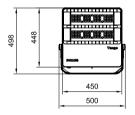
Datasheet, 2023, October 25 data subject to change

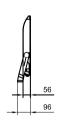
## Tango G3 - BVP38x

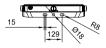
End CLO power consumption	- W
Power Consumption	200 W
Power Factor (Fraction)	0.95
Connection	Flying leads/wires
Cable	Cable 0.5 m without plug
Number of products on MCB of 16 A type B -	
Temperature	
Ambient temperature range	-40 to +50 °C
Controls and Dimming	
Dimmable	No
Driver/power unit/transformer	Power supply unit (On/Off)
Control interface	-
Constant light output	No
Mechanical and Housing	
Housing Material	Aluminum die cast
Reflector material	-
Optic material	Polycarbonate
Optical cover material	Polycarbonate
Fixation material	Steel
Housing Color	Aluminum and gray
Mounting device	Mounting bracket adjustable
Optical cover shape	-
Optical cover finish	Frosted
Overall length	500 mm
Overall width	97 mm
Overall height	498 mm

Effective projected area	0.17 m <sup>2</sup>
Dimensions (Height x Width x Depth)	498 x 97 x 500 mm
Approval and Application	
Ingress protection code	IP66 [Dust penetration-protected, jet-proof]
Mech. impact protection code	IK08 [5 J vandal-protected]
Surge Protection (Common/Differential)	Luminaire surge protection level until 10 kV
	differential mode and 10 kV common mode
Protection class IEC	Safety class I
Initial Performance (IEC Compliant)	
Luminous flux tolerance	+/-10%
Initial chromaticity	SDCM<=7
Power consumption tolerance	+/-10%
Power consumption tolerance	+/-10%
Power consumption tolerance  Application Conditions	+/-10%
· · · · · · · · · · · · · · · · · · ·	+/-10% Not applicable
Application Conditions	
Application Conditions	
Application Conditions  Maximum dim level	
Application Conditions  Maximum dim level  Product Data	Not applicable
Application Conditions  Maximum dim level  Product Data  Order product name	Not applicable  BVP382 LED260/CW 200W 220-240V SWB
Application Conditions  Maximum dim level  Product Data  Order product name  Full product name	Not applicable  BVP382 LED260/CW 200W 220-240V SWB  BVP382 LED260/CW 200W 220-240V SWB
Application Conditions  Maximum dim level  Product Data  Order product name  Full product name  Full product code	Not applicable  BVP382 LED260/CW 200W 220-240V SWB  BVP382 LED260/CW 200W 220-240V SWB  911401616005
Application Conditions  Maximum dim level  Product Data Order product name Full product name Full product code Order code	Not applicable  BVP382 LED260/CW 200W 220-240V SWB  BVP382 LED260/CW 200W 220-240V SWB  911401616005  911401616005
Application Conditions  Maximum dim level  Product Data Order product name Full product name Full product code Order code Material Nr. (12NC)	Not applicable  BVP382 LED260/CW 200W 220-240V SWB  BVP382 LED260/CW 200W 220-240V SWB  911401616005  911401616005

#### Dimensional drawing







### Tango G3 - BVP38x



© 2023 Signify Holding All rights reserved. Signify does not give any representation or warranty as to the accuracy or completeness of the information included herein and shall not be liable for any action in reliance thereon. The information presented in this document is not intended as any commercial offer and does not form part of any quotation or contract, unless otherwise agreed by Signify. Philips and the Philips Shield Emblem are registered trademarks of Koninklijke Philips N.V.