



MASTERColour CDM-Tm Elite Mini



MC CDM-Tm Elite Mini 20W/830 GU6.5 1CT

Mini, single-ended, very high-efficiency, long-life Ceramic Metal Halide discharge lamp producing crisp white sparkling light with high color rendering

Warnings and Safety

- · Use only in totally enclosed luminaire, even during testing (IEC61167, IEC 62035, IEC60598)
- $\boldsymbol{\cdot}$ The luminaire must be able to contain hot lamp parts if the lamp ruptures
- \cdot Use only with electronic control gear
- For 50W use with Philips electronic gear only
- · Control gear must include end-of-life protection (IEC61167, IEC 62035)
- A lamp breaking is extremely unlikely to have any impact on your health. If a lamp breaks, ventilate the room for 30 minutes and remove the parts, preferably with gloves. Put them in a sealed plastic bag and take it to your local waste facilities for recycling. Do not use a vacuum cleaner.

Product data

| General Information | |
|------------------------------------|----------------------------------|
| Cap-Base | GU6.5 |
| Operating Position | UNIVERSAL [Any or Universal (U)] |
| Flux measurement reference | Sphere |
| Life to 50% Failures (Nom) | 20,000 hour(s) |
| | |
| Light Technical | |
| Color Code | 830 [CCT of 3000K] |
| Luminous Flux | 1,800 lm |
| Color Designation | Warm White (WW) |
| Chromaticity Coordinate X (Nom) | 0.434 |
| Chromaticity Coordinate Y (Nom) | 0.398 |
| Correlated Color Temperature (Nom) | 3000 K |

| 90 lm/W |
|---------|
| 84 |
| 3.4 mm |
| |
| |
| 20.1 W |
| 95 V |
| 95 V |
| |
| |
| No |
| |

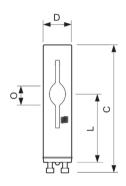
Datasheet, 2024, March 21 data subject to change

MASTERColour CDM-Tm Elite Mini

| Mechanical and Housing | |
|----------------------------------|--|
| Bulb Finish | Clear |
| Bulb Shape | T-4 |
| | |
| Approval and Application | |
| Energy Efficiency Class | G |
| Mercury (Hg) Content (Max) | 3.5 mg |
| Mercury (Hg) Content (Nom) | 3.5 mg |
| Energy Consumption kWh/1000 h | 21 kWh |
| EPREL Registration Number | 473256 |
| | |
| Product Data | |
| Order product name | MC CDM-Tm Elite Mini 20W/830 GU6.5 1CT |

| Full product name | MC CDM-Tm Elite Mini 20W/830 GU6.5 1CT |
|---------------------------------|--|
| Full product code | 872790089083900 |
| Order code | 928183505130 |
| Material Nr. (12NC) | 928183505130 |
| Numerator - Quantity Per Pack | 1 |
| EAN/UPC - Product/Case | 8727900890839 |
| Numerator - Packs per outer box | 12 |
| EAN/UPC - Case | 8727900890846 |
| | |

Dimensional drawing

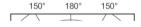


 Product
 D (max)
 D
 O
 L (min)
 L (max)
 L
 C (max)

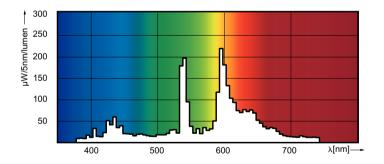
 MC CDM-Tm Elite Mini
 13.3 mm
 0.5 inch
 3.4 mm
 28 mm
 32 mm
 30 mm
 56.7 mm

 20W/830 GU6.5 ICT

Photometric data





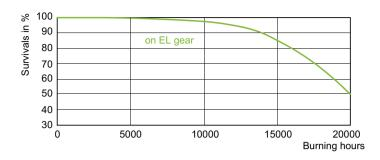


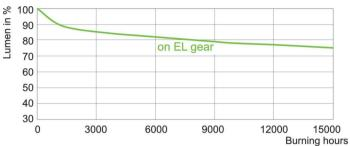
Light Distribution Diagram - MC CDM-Tm Elite Mini 20W/830 GU6.5 1CT

Spectral Power Distribution Colour - MC CDM-Tm Elite Mini 20W/830 GU6.5 1 CT

MASTERColour CDM-Tm Elite Mini

Lifetime





Life Expectancy Diagram - MC CDM-Tm Elite Mini 20W/830 GU6.5 1CT

Lumen Maintenance Diagram - MC CDM-Tm Elite Mini 20W/830 GU6.5 1CT



© 2024 Signify Holding All rights reserved. Signify does not give any representation or warranty as to the accuracy or completeness of the information included herein and shall not be liable for any action in reliance thereon. The information presented in this document is not intended as any commercial offer and does not form part of any quotation or contract, unless otherwise agreed by Signify. Philips and the Philips Shield Emblem are registered trademarks of Koninklijke Philips N.V.