

# Lighting

**PHILIPS** 

## **T8**

### 13T8 LED/24-3000 IF-6U 10/1

Our TLEDs are available in InstantFit (Type A / Type C) or MainsFit (Ballast bypass / Type B) versions. The InstantFit lamps work on a broad variety of ballasts and LED drivers. Only InstantFit has over 15,000 lamp & ballast combinations delivering even light output, energy savings and a long lifetime. Our MainsFit products feature a double-ended design, simplifying installation while a proprietary safety circuit minimizes a shock risk. Lamp sizes range from 2-foot to 8-foot and U-bend with a variety of lumen outputs.

#### **Product data**

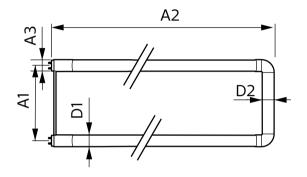
| General Information                        |                                 |  |
|--|---------------------------------|--|
| Cap-Base                                   | G13 [Medium Bi-Pin Fluorescent] |  |
| Nominal lifetime                           | 50,000 hour(s)                  |  |
| Switching Cycle                            | 50,000                          |  |
| Lighting Technology                        | LED                             |  |
| EU RoHS compliant                          | Yes                             |  |
|  |                                 |  |
| Light Technical                            |                                 |  |
| Color Code                                 | 830 [CCT of 3000K]              |  |
| Beam Angle (Nom)                           | 180 degree(s)                   |  |
| Luminous Flux                              | 2,000 lm                        |  |
| Color Designation                          | White (WH)                      |  |
| Correlated Color Temperature (Nom)         | 3000 K                          |  |
| Luminous Efficacy (rated) (Nom)            | 153.00 lm/W                     |  |
| Color Consistency                          | <6                              |  |
| Color rendering index (CRI)                | 82                              |  |
| LLMF At End Of Nominal Lifetime (Nom) 70 % |                                 |  |
|  |                                 |  |
| Operating and Electrical                   |                                 |  |
| Line Frequency                             | 20000-120000 Hz                 |  |
|  |                                 |  |

| Input Frequency           | 20000-120000 Hz    |
|---------------------------|--------------------|
| Power Consumption         | 13 W               |
| Lamp Current (Max)        | 165 mA             |
| Lamp Current (Min)        | 55 mA              |
| Starting Time (Nom)       | 0.5 s              |
| Warm-up time to 60% light | 0.1 s              |
| Power Factor (Fraction)   | 0.9                |
| Voltage (Nom)             | 120-277, 347 V     |
|                           |                    |
| Temperature               |                    |
| Ambient temperature range | -20 °C to 45 °C    |
| T-Case Maximum (Nom)      | 50 °C              |
|                           |                    |
| Controls and Dimming      |                    |
| Dimmable                  | No                 |
|                           |                    |
| Mechanical and Housing    |                    |
| Product Length            | 600 mm             |
| Bulb Shape                | Tube, double-ended |
|                           |                    |
|                           |                    |

| Approval and Application      |                                    |  |
|-------------------------------|------------------------------------|--|
| Energy Saving Product         | Yes                                |  |
| Approval Marks                | UL certificate RoHS compliance DLC |  |
|                               | compliance                         |  |
| Energy Consumption kWh/1000 h | - kWh                              |  |
| Energy Certifications         | DLC Standard                       |  |
|                               |                                    |  |
| Product Data                  |                                    |  |
| Order product name            | 13T8 LED/24-3000 IF-6U 10/1        |  |


| Full product name               | 13T8 LED/24-3000 IF-6U 10/1 |  |
|---------------------------------|-----------------------------|--|
| Order code                      | 929001311804                |  |
| Material Nr. (12NC)             | 929001311804                |  |
| Numerator - Quantity Per Pack   | 1                           |  |
| EAN/UPC - Product/Case          | 046677472351                |  |
| Numerator - Packs per outer box | 10                          |  |
| EAN/UPC - Case                  | 50046677469370              |  |
|                                 |                             |  |

#### Dimensional drawing




| Product                     | D1      | D2    | в      | A1     | D       |
|-----------------------------|---------|-------|--------|--------|---------|
| 13T8 LED/24-3000 IF-6U 10/1 | 25.7 mm | 28 mm | 152 mm | 570 mm | 27.8 mm |

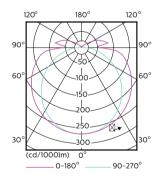
#### Photometric data



General uniform lighting - 13T8 LED/24-3000 IF-6U 10/1



Spectral Power Distribution Colour - 13T8 LED/24-3000 IF-6U 10/1

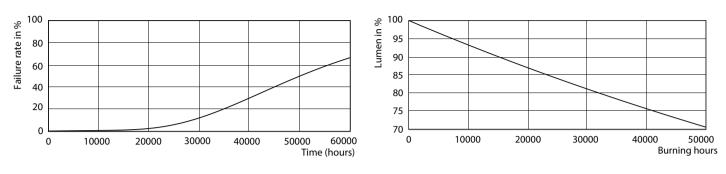


Light Distribution Diagram - 13T8 LED/24-3000 IF-6U 10/1

| ł | Т8 |  |
|---|----|--|
|   |    |  |



#### Lifetime



Life Expectancy Diagram - 13T8 LED/24-3000 IF-6U 10/1

Lumen Maintenance Diagram - 13T8 LED/24-3000 IF-6U 10/1



© 2023 Signify Holding All rights reserved. Signify does not give any representation or warranty as to the accuracy or completeness of the information included herein and shall not be liable for any action in reliance thereon. The information presented in this document is not intended as any commercial offer and does not form part of any quotation or contract, unless otherwise agreed by Signify. Philips and the Philips Shield Emblem are registered trademarks of Koninklijke Philips N.V.